

Contents

Trustees' report



Foreword Reflections from our president, board chair and chief executive	4
Holding on to our purpose	5
Growing our profession, growing our impact	6
Growing responsibly	7



About us	10
We're the CIPD – the voice, the standard and the partner for the people profession	
Our purpose, our vision, our priorities	11
Where we work, the difference we've made	12
Our key results	16



Building our professional community We're the professional body for HR, L&D and OD – strength connecting and growing the people profession	18 ening,
Strengthening our community	19
Connecting our community	22
Growing our community	23

TRUSTEES' REPORT | Contents

Independent auditor's report Financial statements	7(74
Sustaining good governance	5
Sustaining our people and culture	5
Sustaining our environment	4
Growing responsibly	4
Our commitments as a responsible organisation We're a business and an employer – growing as a sustainable, future-fit organisation	46
Changing society	4
Transforming lives	4
Diversifying our profession	4
Tackling the barriers to better work We're the advocates of better work for all – harnessing the knowledge, expertise and talents of the people profession	4(
Championing employee relations, inclusion and wellbeing	3
Sharing insights on work, skills and technology	3
Expanding our reach and influence	3
We're the voice of the people profession – sharing our expertise in people, work and change with many audiences	_
Raising our voice and impact	34
Building capability and commitment	3
Developing more people teams	3
Recognising more people professionals	2
Expanding our professional partnerships We're the business partner for organisations – recognising and developing the capability of people professionals and teams	26
	0



Will we build more responsible businesses, to sustain positive movement on inclusion and wellbeing, and bring about more fairness at work and in our societies? Or will short-term actions in response to declining profit margins further exacerbate divides and differences?"

Foreword



Reflections from our president, board chair and chief executive

Holding on to our purpose

Championing better work and working lives is as vital as ever.

Our profession remains at the forefront of immense changes that are transforming our workplaces. Our societies are facing complex, global economic and environmental challenges. Rapid developments in technology are reshaping our organisations, as we're seeing right now with the advancement of artificial intelligence. People's expectations, as workers and consumers, are shifting all the time.

But we're also at the forefront in realising huge opportunities. The challenges we've faced in recent years have transformed how we think about our organisations, our business models and our people. More than ever, people professionals play a central and vital role in resolving the many conflicts our organisations face. Increasingly, we're relied upon to come up with solutions and anticipate how work is changing. It's down to us to understand our contexts, manage the expectations of leaders in our organisations, and balance both with the needs of our workforces.

This year, many across our professional community have faced stark choices. Do we enable short-term actions, in response to immediate financial challenges, that risk the erosion of business sustainability, environmental sustainability, job quality, workforce wellbeing, fairness and inclusion? Or do we push for forward-thinking, evidence-based investment that can sustain our people, our organisations and, ultimately, our societies?

Managing change effectively while retaining the trust of our people has never been more important. That's why the CIPD continues to champion better work and working lives. We do it because we know organisations thrive when we put people first – and because thriving, responsible organisations lead to stronger economies and societies.

Growing our profession, growing our impact

This year we've continued to amplify our purpose through our strategy for growth.

We're equipping more people professionals – around the world – to have a positive impact on individuals and organisations. And we're working with more employers, partners and policy-makers to change the agenda around people and work.

We've launched the CIPD Trust, harnessing the power of our profession to tackle barriers to work and create inclusive workplaces. Members of our community are taking the opportunity to share their expertise, helping people get into work, return to work and develop in the people profession.

Our new Code of Conduct and Ethics meets the changing expectations of all our stakeholders and addresses the complex challenges faced by people professionals today.

Our new website makes our learning, resources, views and insights more accessible and improves the digital experience for our 6 million global visitors. We continue to research and share resources on the topics people professionals call for, keeping our community up to date on trends in work, people and technology. And our Learning Hub now offers over 70 courses, giving members, subscribers, teams and people managers access to the learning they need, whenever they need it.

Our conferences, award ceremonies and networking events continue to strengthen our global community. These connections are forging stronger strategic partnerships with policy-makers, agencies and other professional bodies on our good work agenda and our ongoing call for better work.

We are encouraged that so many organisations – across all sectors and regions – are also determined to invest in the development, progression and impact of their people professionals. This year 11 more organisations have demonstrated their commitment to building the capability of their people functions by becoming People Development Partners. Many more are using our Profession Map, courses, qualifications and assessment tools to raise the capability and professionalism of their people teams.

By extending our reach and influence, we are doing everything we can to strengthen the social, business and economic impact of our profession.

We've worked hard to promote the issues that matter. We've invested in research, content and learning to better support our whole professional community. Our membership has significantly increased, as have our student numbers, and we're working with many more organisations.



Growing responsibly

Extending our reach and impact means continuously improving what we do and how we do it.

We're doing more to put our customers first – all our customers: members and non-members, organisations and employers, employees and jobseekers, people managers and leaders, partners and decision-makers. We're sharpening our insight, seeking feedback and generating engagement and partnership. And we've continued to invest in our learning and finance systems to align our infrastructure with their needs.

We are determined to grow responsibly and sustainably. We support the increasing public, investor and regulatory interest in environmental, social and governance (ESG) issues. This year, with the effort and contribution of our people, we've achieved the prestigious Investors in the Environment Bronze accreditation. The people profession has led on the ESG agenda for some time, and we continue to share research and resources that help our community fulfil its central role in creating responsible businesses.

When we talk about ESG – when you really look at what's at the heart of the 'S' – it's about our people being motivated to grow our businesses. It's all about culture, leadership and behaviours."

Our people make this happen. We rely on their exceptional talent. We continue to invest in

building a learning culture for all our people - employees and volunteers. This year, we achieved the Investing in Volunteers award for good practice in volunteer management, inclusion and involvement. We want all our people – whatever their role – to learn, thrive and progress.

We're choosing to grow and invest in our organisation and – most importantly – our people. We're doing it to deliver the right results for our members, our community and our business. And we're doing even more to share good practice across our profession, increase our impact, and equip our growing community to champion better work and working lives.



Baroness Ruby McGregor-Smith, CBE President



Valerie Hughes-D'Aeth, Chair of the Board



Peter Cheese. Chief Executive

Vac leder Cheere

we've achieved together as an organisation and a community. The future will always be uncertain, but our profession is ready to stand up and take its place in shaping that future."







We're the CIPD – the voice, the standard and the partner for the people profession

Our purpose

Championing better work and working lives

We've been driven by our purpose for over 100 years. And we fulfil it by helping organisations focus on their people. We do it because when people thrive, so do their organisations, economies and societies. We're the professional body for HR, L&D, OD and all people professionals – the experts in people, work and change.

With over 160,000 members globally – and a growing community using our research, insights and learning – we give trusted advice and offer independent thought leadership. And we're a leading voice in the call for good work that creates value for everyone.

Our vision

A world where work creates value for everyone

We foresee a time when the barriers to work are removed. Where workplaces are inclusive and fair. Where people can improve their skills, raise their confidence and reach their potential.

That's what we're working towards. The people profession can make this happen. And we're strengthening and supporting our growing community to bring about this vision. Our members and partners are uniquely placed to improve work and working lives for all of us.

Our priorities

Growing our impact on work and working lives

We call for better work through constant dialogue with governments, partners and our community. We forge relationships with employers and experts to progress our good work agenda. We influence policy and practice. We share research, guidance and thought leadership.

And we do it by:

- delivering social impact by tackling the barriers to better, inclusive work
- increasing our reach and influence, united by one brand
- embedding a customer-first mindset and strategy
- improving how we operate as a business
- enabling our people to be their best.

Where we work...

Total worldwide membership

160.3k

35.7k Student Members

41.0k Learners

5.9m Web visitors

Ireland

5,616 members

204k web visitors

United Kingdom

142,568 members

4m web visitors

Middle East

6,474 members

200k web visitors

Asia Pacific

1,904 members

Rest of world

 $\bigoplus 1m$ web visitors

 $3,735\,\mathrm{members}$

513k web visitors



...the difference we've made

CIPD Trust launched

"As HR professionals, we can have a huge impact on the wider community when we share our skills and knowledge."

Alicia Wilson, CIPD Trust volunteer and Head of People at DRPG

Investing in Volunteers award achieved

"It is an amazing feeling to be part of something that positively impacts and helps others."

Samantha Lubanza. Branch Chair

More employers use our standards to develop and recognise their teams

"NHS people and our patients at the heart of our development."

Thomas Simons, Chief HR & OD Officer, NHS England

Investors in the Environment award achieved

88% of our members told us it's important for the CIPD to be sustainable.

Good Employment Summit co-hosted with northern metro mayors

"Local work charters are changing cultures and giving employees a say."

Andy Burnham, Mayor of Greater Manchester

Public policy highlight

Our #Flexfrom1st campaign informs the UK Government's decision to make requests for flexible working a day one right.

Trusted guidance on trending topics delivered

"Your future of work article on the impact of ChatGPT and other AI chatbots is excellent!"

Senior solutions engineer, HR software vendor

Investment in learning reaches more professionals

Almost 220,000 learners have accessed over 70 courses on our Learning Hub.

New website creates a better digital experience for all

"I have been able to use the CIPD website and resources in my dayto-day role – setting up the company's first HR department."

Richard Pankhurst, Student Member

Brand, tone of voice and visual identity updated

"The CIPD brand gives you a stamp of credibility. And because the resources are user friendly, it makes it very simple to ensure that my knowledge is up to date."

Sarah Worth, CIPD member

Festival of Work free for almost 10k visitors

"I've come away with pages of notes and a long list of ideas to take back."

Jade Martin, Human Resources Manager, Carefree

New Code of Conduct and Ethics launched

"A badge of honour that assures others of the quality of my work."

Keith Watson FCIPD, Head of Consultancy Services, 360 HR Solutions UK

HR Awards impact more organisations in Ireland

"Being recognised as a winner is moving us towards becoming an employer of choice."

Jim Meade, Chief Executive Officer, Iarnród Éireann (Irish Rail)

Conferences and roadshows reach more professionals in Scotland, Wales and Northern Ireland

"All sessions and speakers were fantastic and brought new ideas."

Knowledge exchange connects professionals in Asia and the UK

"The Festival of Work rejuvenated my passion to refresh our HR practices and strategies."

Khairul Faizi Abd Karim, Learning Specialist (Principal) Leadership Consultancy and Innovation, PETRONAS

Four new Middle East study centres opened

"The first CIPD-approved study centre in Oman is a major milestone for the country's HR community."

Stuart Dunlop, Regional Director, CIPD Middle East & North Africa

Foundation Certificate in People Practice launched in Arabic

"It has been so rewarding to witness students being able to learn in their own language."

Caroline Griffiths, Managing Director at Bradfield Group

CIPD Annual Report and Accounts 2022–23 CIPD Annual Report and Accounts 2022–23 15

Our key results

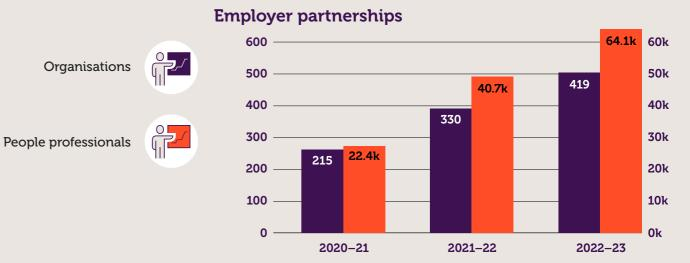


Over 3,000 Affiliates and Academics are also part of our community.

Visitor numbers grew for most of the year but slowed as expected in the last quarter due to site relaunch and changes in user tracking measures.



For information on our revenue, read the later sections **Managing our finances** and our **Financial statements**.



By partnering with organisations, we continue to grow our impact with people professionals.

| 17

16 | CIPD Annual Report and Accounts 2022–23 | CIPD Annual Report and Accounts 2022–23



Building our professional community

We're the professional body for HR, L&D and OD – strengthening, connecting and growing the people profession

Strengthening our community

People professionals have a once-in-a-generation opportunity to reimagine work and improve many more working lives. This means taking control of their learning, at every stage of their career path, and keeping up to date and informed. We help them do it by providing current, relevant, evidence-based resources, learning content and thought leadership.

Evidence-based learning

Almost 220,000 learners – members and non-members – have used our Learning Hub to date, with over 25,000 active this year. They've accessed over 70 programmes, including introductory courses, accredited programmes and development tools, delivered face-to-face and online.

We also offer free, open-access, online courses through FutureLearn so we can bring vital people insights to the widest possible audience. To date, over 200,000 people have enrolled on our introduction courses on HR Fundamentals, People Management Skills, and Inclusive Management and Leadership Skills.

Discover our qualifications and learning at cipd.org/learning

Up-to-the-minute resources

Maintaining the pace we set in response to COVID-19, we continuously review, reference and update our research, guides, tools, factsheets, reports, podcasts and webinars. We respond to the needs of our community, drawing on their insights as well as the expertise of our teams. This year, for example, our new cost-of-living guide outlines the key considerations that help employers support employees in the face of financial concerns. And our new website, launched this year, makes our resources, learning and news content even easier to find.

I have been able to use the CIPD website and resources in my day-to-day role – setting up the company's first HR department – including writing policies and contracts."



Richard Pankhurst, Student Member

Explore our knowledge hub at cipd.org/knowledge

Find resources by topic at cipd.org/topics

Award-winning content

Our award-winning professional magazines – *People Management* and *Work*. – are highly valued sources of news, opinion and insight from across HR, L&D and OD. This year we've reviewed them both in response to our readers' changing habits and needs, increasing the volume of content available to our members. We're publishing more online and less in print, improving the sustainability of our publications. And we're delivering content in ways that enhance its relevance to our audiences, responding to their career stages, specialisms and geographies.

Our new Code of Conduct and Ethics

Professionalism is captured not just in learning and experience, but in the standards we uphold. Our members commit to our Code of Conduct and Ethics and use it to reflect on and strengthen their practice.

In January 2023 our new Code of Conduct and Ethics came into effect, following extensive consultation with our members, the wider profession, employers, legal experts, academics and ethicists. It is now structured around five key virtues:

- · positive and active impact on working lives
- · civic virtue and stewardship
- good character
- professional service and competence
- personal responsibility.

New clauses, for example on communications including social media, reflect the practical challenges faced by people professionals today.

Read the new code at cipd.org/code

A requirement of our Royal Charter, our code protects the interests of the public and the reputation of our profession. A pool of trained volunteers supports the CIPD in considering alleged breaches of our Code of Conduct and Ethics. This year:

- 119 complaint enquiries were received about CIPD members
- our new code was downloaded more than 8,000 times
- our old code (against which people can continue to raise complaints until 31 December 2023) was downloaded more than 6,000 times.

Learn more at cipd.org/code-cases

The Code of Conduct and Ethics is essential to maintain the standards of the profession. It is a badge of honour that distinguishes me from non-members and assures everyone of the quality of my work."



Keith Watson Chartered FCIPD, Head of Consultancy Services, 360 HR Solutions UK

Updates to our Profession Map

As our organisations and workplaces change, our Profession Map remains an essential tool for our whole profession. Used by individuals and teams, and the foundation for development and career progression, the Profession Map maintains the international standard for our purpose, values, knowledge and behaviours. Reviewed twice a year, in consultation, the Profession Map is designed to evolve as new roles, specialisms, priorities and opportunities emerge.

In November 2022 we introduced specialist knowledge standards around wellbeing to support people

professionals who deliver and lead work in this important area. We've included a new standard around psychological safety, emphasising our profession's role in creating safe spaces at work. And we've refreshed our language around equality, diversity and inclusion to better reflect the outcomes this work aims to achieve. Reviewed again in June 2023, no changes were required.

Explore updates at cipd.org/profession-map-updates

The CIPD is always my go-to if I need advice or when researching best practice."



Sheena Cox, CIPD Associate Member

20 | CIPD Annual Report and Accounts 2022–23 CIPD Annual Report and Accounts 2022–23 | 21

Our contribution to the global people profession

We're strengthening our connections with other bodies that share our values and commitment to professionalism. This year we've forged relationships with sister professional bodies the CIPM in Nigeria and the CPHR in Canada. We have also established a reciprocal membership agreement with the South African Board for People Practices and continue to accredit the Chartered Qualification in Human Resource Management with the CIPM in Sri Lanka.

We continue to support the European Association for People Management and the World Federation of People Management Associations. All our strategic partnerships enable collaboration across our profession and strengthen global people management standards.

Connecting our community

Members of our professional community are a vital source of experience and insight, for each other and for us. We continue to listen to the needs of our community and explore new ways to connect people professionals – wherever they work – through events, networks and specialist forums.

Championing our whole community

Our annual events bring our community together, connecting our profession around the world and celebrating its achievements. Through them, and the media interest they generate, we champion the people profession and keep the work of our community in the spotlight.

Our Annual Conference and Exhibition in November 2022 attracted over 3,500 delegates to Manchester and several hundred online. Around 2,500 chose to take part in the main conference programme, and the exhibition included over 800 exhibitors and sponsors. When asked to sum up the event in one word, the top responses were informative, interesting, inspiring and insightful.

We took a new approach to our Festival of Work in June this year, making it a free, in-person event. With seven stages, over 200 speakers and 100 sessions, almost 10,000 people joined us, many for the first time, with an even number of members and non-members.

Regional, national, and specialist communities

Our CIPD teams and volunteers in every region continue to connect people professionals through our UK-wide branch network, our regional networks across Ireland and our regional HR communities globally. Our new Advisory Committees in Malaysia and in the Middle East are connecting HR leaders and practitioners from across industries to ignite innovation and champion people management standards.

Our annual conferences in Scotland and Northern Ireland welcomed more delegates than ever. Our team in Wales ran four roadshows, reaching many people who had never attended a CIPD event before. And our regional and national award events, celebrating the excellent work of people professionals around the world, together attracted over 200 high-class entries this year.

We focused on the CIPD HR Awards as a barometer of our people development. The impact of being recognised as a winner is moving us successfully along the path of becoming an employer of choice."



Jim Meade, Chief Executive Officer, Iarnród Éireann (Irish Rail)

This year we've added our online Student Community, senior people professional networks and more specialist communities to our HR Leaders' Network, public policy forums and other practice-based networks. And, through our Applied Research Conference (ARC), we continued to bring diverse communities and disciplines together to share insights from research and practice.

The CIPD ARC event was inspiring. It reignited my passion for linking research and practice, and helped me make new connections, build knowledge and get energised."



Dr Helen Timbrell, People and Organisational Development Consultant

Growing our community

The broader and stronger our community gets, the greater our power to make a difference to millions of people around the world. By growing our membership, we're giving more professionals the knowledge and insight they need to champion better work and working lives. At a landmark 160,297, more people professionals than ever are demonstrating the value they see in CIPD membership. We've seen a 7% increase in our student membership, outpacing a drop in Chartered Members and Chartered Fellows, and a 25% increase in members in the Middle East.

A thriving, global membership means that more people professionals are recognised for their knowledge, behaviours and impact. And good retention rates overall confirm our role in supporting members' careers and enabling their progress to chartered grades. Our analysis of people profession salaries across job postings, captured by Lightcast, demonstrates the earning potential for CIPD members and the value that employers place on CIPD qualifications and membership.

Discover the value of CIPD accreditation at cipd.org/accreditation

TRUSTEES' REPORT | About us TRUSTEES' REPORT | About us

From nurturing our future professionals...

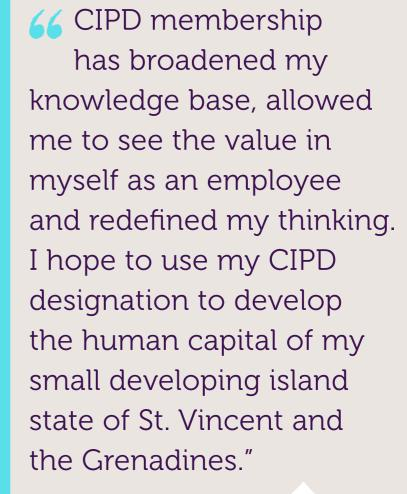
We're improving the experience for our Student Members, now 35,670 strong, to ensure that the next generations of people professionals are supported wherever they live and work. To date, around 3,000 people have engaged with our new online Student Community, created to enable greater peer support and launched at this year's annual student conference.

We continue to work closely with employers and training providers to support and assess apprenticeships from level 3 to level 7. This vocational route avoids the financial barrier that many face when considering studying for a degree, offering the option to undertake a higher-level qualification while working. This year we're supporting 418 apprentices, working across 284 employers, who are registered on the level 7 Senior People Professional apprenticeship standard, achievement of which leads directly to Chartered Member status.

...to harnessing the impact of senior professionals

Our community is strengthened by the experiences of the senior leaders within our profession. Our HR Leaders' Network now has over 250 members. This year we established a number of new specialist communities, with a further 400 leaders sharing their insights in leadership and development, culture and transformation, recruitment and talent acquisition, reward, and equality, diversity and inclusion. And we recognised five new Chartered Companions this year, celebrating the insights they bring from their outstanding contributions to our profession.

Read about our 2022 Chartered Companions at cipd.org/companions





Keitsha Gilbert, CIPD Student Member

CIPD Annual Report and Accounts 2022–23 CIPD Annual Report and Accounts 2022–23 25

Expanding our professional partnerships

We're the business partner for organisations – recognising and developing the capability of people professionals and teams

Recognising more people professionals

We champion better work and working lives at scale by supporting people professionals in their teams, functions and organisations. We're expanding our community, around the globe, by working with more organisations that share our vision for a world where work creates value for everyone.

This year we've partnered with 419 organisations in professionalising their HR functions, reaching over 64,000 people professionals and enabling many of them to achieve CIPD membership. Some have opted for our non-study Experience Assessment route, using their real-world experience to showcase how they meet the membership criteria that match their role and aspirations.

Expanding our professional partnerships

Recognising more people professionals 2
Developing more people teams 3

I had always wanted to achieve Chartered CIPD professional membership. It was fantastic to have the opportunity to do this through the Experience Assessment route. With support from the MOD's HR function, I've been able to build my knowledge across the HR spectrum as well as reflect on my own experience."

Jill Eaton, People CivHR Policy, UK Ministry of Defence

Some organisations choose the CIPD qualification that best equips their people professionals in their role and level. This year, with our delivery partner Bradfield Group, we've launched our Foundation Certificate in People Practice in Arabic. Through our pilot with the Dubai Police, we're making this key qualification accessible to new people professionals across the Middle East.

It has been so rewarding to witness students being able to learn in their own language, and we wish them every success in their future careers in the people profession."



Caroline Griffiths, Managing Director at Bradfield Group

Underpinned by the Profession Map, our qualification and Experience Assessment routes give individuals – and their organisations – the reassurance that they're working at a globally recognised standard. And using the Profession Map as a solid foundation, we're able to tailor our standards to reflect our partners' contexts and complexities.

This year, for example, we've begun to embed new standards across NHS England, as we work to raise the profile, capabilities and confidence of its 19,000 HR, OD and L&D professionals. And with Shell Global, we've built a standards framework for a multinational HR function of over 4,000.

challenging us to look longer term, to shape leadingedge thinking, and to create systems for research and evidence-based practice, so we can put NHS people and our patients at the heart of our development."



Thomas Simons,
Chief HR & OD Officer,
NHS England

Developing more people teams

While many of the organisations we work with are seeking recognition for their people professionals, others come to us with specific challenges to solve. We help by defining what great HR, L&D and people management looks like in an organisation. We diagnose capability and impact. And we boost skills and knowledge through our learning programmes.

Assessing people team capability

This year we've worked with a number of United Nations agencies, including the World Health Organization, the World Food Programme, the Development Programme and UNICEF. Using our HR Diagnostic Tool as a starting point, we've assessed their people professionals' know-how and effectiveness, identifying training needs for individuals and teams, and providing appropriate learning and qualifications.

The Financial Services Compensation Scheme (FSCS) and Leeds City Council are among those that have used our People Impact Tool.

Keeping people teams future-fit

Many organisations come to us for our constantly evolving portfolio of learning – designed, facilitated and tailored by experts to address current challenges.

This year our most popular programmes have included: Strategic Workforce Planning, People Analytics, HR Business Partnering, Organisational Design and Development, People Management Development, Data and Analytics for People Professionals, as well as senior leader development.

We're creating a strong, confident professional community where colleagues support one another to achieve their best in HR."



Victoria Smith, Civilian HR Director and Head of the HR Profession in Defence, UK Ministry of Defence

Building capability and commitment

Many of the organisations we work with recognise that professionalism is a career-long pursuit, and they invest in their HR teams in a number of ways. Some choose to work towards People Development Partner (PDP) status. In doing so, they demonstrate their commitment to promoting professionalism, providing entry points to the profession, investing in continuing professional development, and collaborating with us to support the people profession.

This year 11 more organisations have become People Development Partners, including our firsts in Asia and the Middle East, with more in the pipeline:

- Petroleum Development Oman is the first organisation to achieve PDP status in the Middle East after working closely with the CIPD over the past six years to invest in increasing the impact of its people function.
- The global progressive energy solutions company, PETRONAS, became our first PDP partner in Asia after using the Profession Map to design a new HR competency framework.
- NatWest Group is the first from the financial services sector, and Cardiff Metropolitan University is the first higher education institution PDP.
- PDPs from across the UK armed services include the Royal Air Force and the Royal Navy.
- UK civil service organisations including the Department for Work and Pensions, the Department for Energy Security and Net Zero, and Defence Equipment and Support – have all worked towards PDP status to meet their own demanding accreditation targets.
- Having worked hard last year to benchmark its people practice against the Profession Map standards, Neath Port Talbot County Borough Council achieved PDP status this year.
- The Met Office achieved PDP status within a short timespan of 10 months, building on its experience with team assessment, Experience Assessment and learning programmes.





























30 CIPD Annual Report and Accounts 2022–23 CIPD Annual Report and Accounts 2022–23 31

achieved PDP status
from the CIPD, which
recognises our commitment
to developing our people
and building a world-class
human resources function.
This is a significant
achievement for Petroleum
Development Oman, and
we are proud to lead the
way in the Middle East."



Farid Al Harthy, People Director, Petroleum Development Oman

recognition for us as an organisation, and I'm particularly proud that we are the first financial services organisation to do so.

Putting our colleagues and culture at the very heart of our strategy will ultimately help us to deliver on our purpose, to champion the potential of the customers, colleagues and communities we serve."



Jen Tippin,
Group Chief People & Transformation Officer, NatWest Group





We're the voice of the people profession – sharing our expertise in people, work and change with many audiences

Expanding our reach and influence

We equip people professionals to create change in their organisations by sharing our expertise on the trends, challenges and opportunities they face. We use our media presence, social media channels and website to do it as widely as possible. This year we appeared in the media over 2,300 times, mostly in the UK and Ireland but with a growing presence in the Middle East and Asia. And 480,000 people are following us across LinkedIn, Twitter, Facebook, Instagram and YouTube, generating 12m views for our posts, 10m for our webpages and 120,000 for our videos.

We share our collective insights with decision-makers and partners, drawing on the experiences of our community. This broadens the expertise and relevance of the insights we share with the people profession. And it amplifies our call for policy change on the issues that impact organisations, business and people's working lives across the UK and, increasingly, in other regions.

Sharing insights on work, skills and technology

Labour market insights

We continue to provide our *Labour Market Outlook* – one of the most authoritative employment indicators in the UK – our quarterly economic analysis of employers' recruitment, redundancy and pay intentions. It continues to attract strong national media coverage, as do our regular policy announcements and responses on workforce trends. For example, in September 2022 we warned that the UK Government needed a broader plan than tax cuts alone to tackle productivity.

Read our latest Labour Market Outlook at cipd.org/labour-market-outlook

These charters are giving employers a tangible way of demonstrating social value, improving productivity and reducing costs. They are changing long-term culture for the better and giving employees a say in how their workplaces are run."



Andy Burnham, Mayor of Greater Manchester

Better work and working lives

We joined forces with the TUC, the Institute of Directors and the Employment Lawyers Association this year to urge the UK Government to maintain certainty for business and retain employment protections for working people by withdrawing the Retained EU Law (Revocation and Reform) Bill.

Our annual Good Work Index continues to drive improvement in working lives. With responses from 5,000 workers across sectors and occupations, our survey findings give people professionals insights that inform their policy and practice around protecting job quality and quantity. This year we published a dedicated report for Scotland, as well as Wales and the north of England. And our work continues to inform local good work standards and charters across the UK.

Flexible working

We've reached over half a million people with our ongoing campaign on flexible working and our insights on hybrid working. This year we've focused the debate – with our community, our partners and across the media – on growing expectations around the four-day week and on employers' support for extending statutory paternity leave and pay.

Our chief executive, Peter Cheese, continues to co-chair the UK Government's Flexible Working Taskforce with senior representatives from the Department for Business and Trade. The taskforce helped inform the UK Government's Flexible Working Bill and the decision that, from April 2024, workers will have the right to request flexible working from day one of a new job.

Read more at cipd.org/flex-from-first

Skills and apprenticeships

This year we collaborated with the Skills Builder Partnership, Edge Foundation and KPMG to quantify the contribution of transferable skills to productivity in the UK. Our joint research revealed that low essential skills cost the economy £22bn in 2022 and hindered the social mobility, employment, earnings, job satisfaction and life satisfaction that people with higher levels of essential skills experience.

We've continued to be a vocal critic of the apprenticeship levy to the UK Government, highlighting its negative impact on overall apprenticeship starts, particularly for young people. Our analysis on the failings of the levy has encouraged regular media coverage and parliamentary debate, and informed proposals, announced by the Labour Party, for a more flexible 'growth and skills' levy.

HR, automation and artificial intelligence

We continue to support people professionals in becoming tech-savvy as they commission and implement technology in areas such as recruitment, performance management and building community in their organisations.

This year, in partnership with HiBob, we commissioned a survey of over 2,000 managers in HR and other functions to understand their views on technology and gain insight on what's practised in their organisations. We shared our findings through our five-part research series, diving into the issues

that people professionals are dealing with, and through regular media commentary.

Learn more at cipd.org/tech-at-work-23

So many of the articles I see are US-based, so it was brilliant to see the feedback from the UK market."



Nina Metson, Managing Director, Waddington Brown

Championing employee relations, inclusion and wellbeing

This year our work on employee rights and wellbeing has focused on the challenges and benefits of zero-hours contracts, the relationship between poor management and employee mental health, and the ongoing impact of the cost-of-living crisis. Back in July 2022, we forewarned employers of the importance of engaging with employee representatives on these issues, and others, in the face of a more unstable period of employment relations.

Equality, diversity and inclusion

We've continued to champion equality, diversity and inclusion (EDI), urging organisations to develop and implement long-term strategies that improve workplace fairness. Our EDI factsheets, reports, guides and podcasts remain our most popular and well-used resources – reaching over 825,000 people via our social media channels and leading to more than 160,000 views and listens.

Explore our EDI resources at cipd.org/EDI

36 CIPD Annual Report and Accounts 2022–23 CIPD Annual Report and Accounts 2022–23 37

The environmental, social and governance agenda

Environmental, social and governance (ESG) issues are steadily climbing the agenda. Growing public, investor and regulatory scrutiny is driving this response, along with more organisations declaring their values and purpose, and high-profile allegations of non-financial misconduct in the workplace. People professionals play a central role in nurturing cultures that support responsible business, and we've continued to provide the expertise and breadth of business perspective to codify and facilitate effective purpose, values and behaviours. The final report in our three-year research project sets out the lessons learned from COVID-19 and the responsibilities of leaders as we enter a period perhaps more complex than the pandemic itself.


Explore our ESG resources at cipd.org/ESG


Financial, physical, mental and social wellbeing

We've kept the spotlight on how employers can support their employees through cost-of-living challenges, publishing evidence-based insight, resources and guidance for employers to consider.

Explore our cost-of-living guide at cipd.org/cost-of-living-23

Our report on workplace support for employees experiencing fertility challenges raised awareness of this sensitive topic and explored the effective provision and help that employers can offer. And we've remained a leading voice in the campaign for menopause-friendly workplaces, publishing our Manifesto for Menopause at Work in August 2022. We gave evidence to the Women and Equalities Committee's inquiry, which answered one of our manifesto calls by appointing the UK Government's first Menopause Employment Champion.







Tackling the barriers to better work

We're the advocates of better work for all – harnessing the knowledge, expertise and talents of the people profession

Diversifying our profession

The long-term transformation needed to create better work and working lives starts with all of us – it's driven by our profession. Having laid the foundations in recent years, in April 2022 we created the CIPD Trust to give a sharper focus to this purpose. We did it to grow our social impact, extend our charitable works and continue to build diversity within our profession.

The CIPD Trust harnesses the expertise of CIPD members and professionals across our wider community. It offers these volunteers the opportunity to make a real difference – to share their talents with those who need them most. It encourages them to broaden their experiences and insights and to develop good practice across their organisations. And it engages them in diversifying and strengthening our profession by delivering programmes that help people from all backgrounds to get in, get on and grow as people professionals.

This year, we've started to increase the scale and impact of our coaching and mentoring programmes for people professionals. Our Aspiring HR Director programme celebrated four years of success. Since its launch, 46% of its participants have been promoted to senior-level positions where they can influence change at the top of our profession.

I appreciated having a safe space to share my work experiences and challenges as a black woman in leadership. The workshops and the mentoring conversations were powerful and helped shape my thinking. It allowed me to see my diversity, authenticity and identity as a powerful resource and consider what impact I wanted to make through work."



Rachel Akili, Group Head of Diversity, Equity and Inclusion, MAG (Airports Group)

We've also established the CIPD Trust bursary fund, providing over £70,000 this year to support 47 people to study CIPD qualifications and kickstart their career in the people profession. We are working to grow the bursary fund and increase the number of people we support.

I have been struggling for a long time in jobs with a low income, so this help from the CIPD Trust bursary fund will improve my family's quality of life. I am delighted."

MoniQue Knight, CIPD Trust bursary recipient

I've been working in human resources for over three years in Ukraine, until last year, when I was forced to leave my country. I was trying to find a job as a people assistant or manager, but most employers require the CIPD qualification, which I couldn't get due to financial difficulties at that time. I was really excited and overwhelmed by the support I received from the bursary fund. I feel very grateful for the opportunity.

I want to become a senior specialist in people management, to promote the purpose and values of the people profession, drive innovation and change, and constantly improve, learn and apply new knowledge in my daily practice."



Roxy Kaminska, CIPD Trust bursary recipient

Transforming lives

The talents and insights of our community transform lives by helping people get into work and return to work. This year we've been focusing on those facing specific barriers: people with experience of the criminal justice system, refugees and displaced people, and older workers.

- We've continued to grow our existing mentoring programmes, matching 129 young jobseekers and 277 parents returning to work with their own mentor.
- In our newly launched pilot scheme, 15 people with convictions are receiving in-work mentoring from people professionals to help them flourish in work.
- Our new partnership with City & Guilds Foundation is tackling the barriers to meaningful work for refugees, providing access to bursaries, CIPD qualifications and City & Guilds courses.
- We've launched the CIPD Trust webinar series, developed and delivered by people professionals, to support those starting or returning to work.

Supporting the jobseeker webinar was a fantastic opportunity to support people joining the workforce for the first time or returning after a break. It was great to hear the questions and understand the challenges people faced. It put into perspective the 'human' side of HR and why proper onboarding and HR processes are so important."



Natasha Rubin, CIPD Trust mentor

Changing society

By bringing together people professionals, employers, experts and third sector partners, we're working to generate long-lasting change for people facing the greatest barriers to better work:

- Through our new partnership with City & Guilds Foundation, RefuAid and Student Action for Refugees, we're tackling unemployment rates for refugees, which are typically four times higher than the UK average.
- Our pilot with Offploy and the St Giles Trust matches people with convictions with expert mentors. It's giving mentees the confidence to get their lives back on track and people professionals the insight to safely hire people with experience of the criminal justice system.
- We've recruited 459 HR and business professionals for the Careers & Enterprise Company's Enterprise Adviser programme to develop careers education in schools, so that more young people are equipped and inspired to enter the world of work.

The CIPD Trust builds on the ongoing success of our mentoring programmes, the contributions of people professionals who volunteer with us, and the partners who work with us to bring about change. We are deeply grateful to everyone in the growing CIPD Trust community. With their commitment and expertise, we're gearing up to deliver change on a bigger scale.

Want to get involved? Discover how you can help at cipdtrust.org/get-involved





Our commitments as a responsible organisation

We're a business and an employer growing as a sustainable, future-fit organisation

Growing responsibly

We believe that by increasing our reach and influence, we can have a greater positive impact on individuals, organisations, communities and wider society. This aspiration underpins our growth strategy. However, we are determined to grow responsibly.

We're guided by the 17 UN Sustainable Development Goals, which provide a shared blueprint for peace and prosperity for people, our societies and our planet. And we're aligning our strategy and operations to make the most significant contribution to 10 of them.







































These 10 goals form our framework for auditing and tracking our progress on sustainability:



SDG 1: No poverty. We promote quality jobs in businesses and enable access to work through our mentoring programmes.



SDG 3: Good health and well-being. We provide wellbeing support to our staff and members. And we influence the wider business wellbeing agenda.



SDG 4: Quality education. We provide inclusive qualifications for people professionals. And we influence the wider skills agenda in the UK.



SDG 5: Gender equality. We are committed to achieving gender equality in the CIPD and across the people profession. And we provide resources and learning to promote gender equality.



SDG 8: Decent work and economic growth. Our research and resources shape the policy agenda around good work and influence wider business practices.



SDG 9: Industry, innovation and infrastructure. We develop the skills of people professionals to drive change in their organisations through behaviour, culture and capability development.



SDG 10: Reduced inequalities. We ensure the CIPD is a fair place to work. And we support the people profession, across the globe, to enable inclusive, diverse organisations.



SDG 13: Climate action. We adopt environmentally sustainable business practices and support the people profession to influence change.



SDG 16: Peace, justice and strong institutions. We promote high standards of integrity among people professionals. And we contribute to research and the policy agenda on good governance.



SDG 17: Partnership for the goals. We work with the people profession, partners and clients to drive sustainable organisations globally.

Sustaining our environment

Our commitment to environmental sustainability is shared by our community: 88% of our members have told us it's important for the CIPD to be sustainable. We pursue this goal through our environmental sustainability strategy, established in 2021 with sponsorship from our director of legal and governance and representation from our senior leaders. Our strategy commits us to improving our sustainability in all the ways we work – as an organisation and employer, as a business partner and customer, and as the leader of our professional community.

Our actions as an organisation

We've shared our environmental policy with our people, stating our commitment and engaging their support. With their ideas and enthusiasm, we've made great progress this year.

As part of our Zero Waste Week initiatives, led by our employee Green Champions group, we held talks on waste reduction and promoted recycling in the office and at home. We've decided to print *People Management* magazine quarterly, rather than eight times a year, and improve our digital offer to our members, significantly reducing our paper usage.

We've continued to improve the sustainability of our head office in London, measuring and reducing our carbon footprint, emissions and resource usage. We're now measuring factors that we didn't measure in 2021/22 (including commuting, homeworking and business travel), hence the significant increase in our Scope 3 carbon footprint.

At the suggestion of our people, we trialled the closure of our head office building on Fridays, introducing permanent Friday remote working in May 2023. This has decreased our use of both electricity and gas by 15%. The use of our office by more people this year, despite the Friday closure, has increased our water usage.

UK HEAD OFFICE	2020/21 baseline	2021/22	2022/23	% change	Target change for 2022/23
Total carbon emissions (tCO2e)	279	296	541	83% increase	n/a
Scope 1 and 2	279	296	240	19% decrease	2% decrease
Scope 1	124	142	121	15% decrease	2% decrease
Scope 2	154	154	119	23% decrease	2% decrease
Scope 3	0.13	0.09	300	333,333% increase	n/a
Electricity (kWh)	662,000	724,000	617,000	15% decrease	2% decrease
Gas (M3)	61,000	70,000	60,000	15% decrease	2% decrease
Water (M3)	375	621	1,024	65% increase	100% inc. max

Through everyone's outstanding effort and contribution, we've achieved the prestigious Investors in the Environment (iiE) Bronze accreditation. Our goal is to achieve iiE's Silver accreditation in 2024. We will also be improving our systems to measure our full Scope 3 carbon footprint, including our other offices, business travel, commuting, homeworking and waste.



48 CIPD Annual Report and Accounts 2022–23 CIPD Annual Report and Accounts 2022–23 49

Our actions as a business partner

We're working with our partners and suppliers to secure their commitment, alongside our own, to environmentally sustainable practices.

- We've embedded our business principles within our procurement and partnership criteria.
- We're improving the sustainability of our events this year's Festival of Work was paperless.
- Our partner Haymarket Media Group has accreditations for environmental, energy and event management and only uses paper and packaging from sustainable, fully traceable sources.
- Our partner Kogan Page is a certified carbon-neutral business and committed to operating within a sustainable publishing model.

Our actions as a profession

People professionals are in a position to take the lead in building responsible and sustainable organisations. This year, we've continued to support our members in the practical steps they can take, whatever the size or sector of their organisations.

- We've promoted the role of people professionals in driving environmental sustainability through the new environmental sustainability standard within our Profession Map.
- We've continued to integrate environmental sustainability into our learning programmes.
- We've held ESG sessions at our flagship Annual Conference and Exhibition, Festival of Work and CIPD Scotland events.
- We've maintained our membership of Climate Action for Associations to share experience, tools and resources with other member organisations.
- We've published guides, thought pieces and case studies to share insights and good practice.

Get started on your net zero journey with our guide

cipd.org/net-zero-23



Our future plans

In support of our iiE accreditation, we're exploring ways to reduce the impact of our business travel. And we're planning conservation team-building days to enable our people to volunteer in support of environmental activities.

We are awaiting acceptance of our application to join the UN Global Compact – a call to companies to align their strategies and operations with 10 universally accepted principles in support of achieving the UN Sustainable Development Goals by 2030.

We will continue to use our voice and platforms to highlight environmental sustainability and to develop resources that equip our professional community in their leadership role on this key issue.



Sustaining our people and culture

Our mission is to make work better for millions of people across the world. Our people share in our purpose. They are vital to our success and make great things happen. This year, we've increased our workforce in the UK and globally to support the growth in our digital offerings and our work with organisations.

Championing better work starts within our own organisation, with our people and their wellbeing, with our culture, and with the capabilities we need to share our expertise and make a wider impact. Our policies and practices are informed by the guidance we share with our professional community, generated by the expertise and insight of our people. And their talents are amplified by our wider community of volunteers, members and partners.

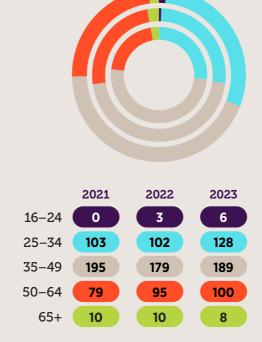
Our people



Employees by gender (%)



Number of employees by age



Key





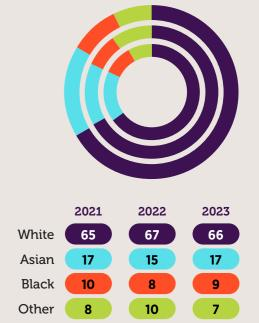


2023

2021

2022

Employees by ethnicity (%)



Employees who report a disability (%)



Percentage of employees who report a disability

age 3.4 3.6 vees ort a

52 | CIPD Annual Report and Accounts 2022–23 | CIPD Annual Report and Accounts 2022–23 | 53

Our culture

Changing business challenges and expectations put our culture to the test. We're doing even more to listen to our people. Alongside our pulse surveys, our 2021 culture survey, and feedback from our recruitment agencies, we've explored our employee value proposition this year by asking a representative group of our people what they value about working for the CIPD.

A compelling purpose that makes a difference

They told us our purpose remains a strong and compelling reason why people join us and stay.

Working to a purpose has always been important to me – it's why I work for the CIPD and why I've volunteered in my spare time as a trustee. Whatever societal problem you're trying to solve, having a purpose makes work bigger and makes me feel I'm part of something."



Leah De Silva, Senior Programme Manager, CIPD Trust

Flexibility, trust and autonomy

They told us our hybrid working policy has boosted their wellbeing and satisfaction. And it has enabled us to recruit from an ever-wider talent pool. This year we are running a pilot to understand the impact of a four-day week on our people's wellbeing, engagement and productivity.

I'm grateful for our flexible working practices. I feel I have real autonomy and control to balance my life and work. I feel trusted to manage my own time. I can work flexibly in terms of location. And I feel my voice is heard and respected when it comes to what I do.



May Leng Kwok, Regional Head of Market Development, CIPD Asia

Diversity, inclusion, great people

With representation and leadership from diverse groups in our workforce – and clear, visible roles for senior leaders who are committed to our EDI agenda – we're gathering input from all our people on how we identify and remove barriers to progression.

I've never felt more enabled to do my best work. Our culture promotes an understanding and acceptance of difference, which means I can focus on what really matters: recruiting great people for our business."



Sukhy Carey, Talent Acquisition Manager, CIPD

Wellbeing matters

Our concern for the wellbeing of our people shows in different ways, from our wide range of benefits to the detail of our fertility journey policy, published this year. All our policies are underpinned by supportive people managers and our friendly, caring team culture.

Our skills, capabilities and wider impact

Our success relies on the expertise and commitment of a wide range of staff, volunteers and associates. We're more than a team – we're a community. And our combined perspectives and expertise are what make the CIPD a leading voice on the issues that affect people and work.

Investing in our people

We rely on the exceptional talent and skills of our people. And this year we're continuing to In my 40-year career in corporate organisations and charities, I have never experienced such an authentic commitment to staff wellbeing as I have here. Wellbeing is an integral part of how we work as an organisation."



Sue Murkin, Learning Delivery and Associate Lead, CIPD

build a learning culture and mindset by encouraging use of our learning platform, offering free access to LinkedIn Learning, and investing in learning delivered by external suppliers.

This year our training investment has totalled £177,316, with an average spend of £812 per employee. Our leadership development investment has totalled £43,115, with an average spend of £2,874. And we approved 113 requests for personal development allowances, totalling £7,379, to enable people to undertake learning beyond the demands of their role.

In response to feedback from our people, we've worked harder this year to improve career progression within the CIPD. We've championed internal applications and encouraged our people managers to consider talent from departments across the organisation. And we've seen an increase in internal applications, with 15% of our roles filled internally.

CIPD Annual Report and Accounts 2022–23 CIPD Annual Report and Accounts 2022–23 (55)

Investing in our volunteers

1,648 volunteers have given their time and expertise to champion better work and working lives this year.

Some are actively supporting the CIPD Trust, sharing their mentoring skills, recruitment expertise or leadership experience to grow our profession or help those facing the biggest barriers to work. Some volunteer with their local CIPD branch, running inspirational learning and networking events. Many contribute in a number of different ways and over many years.



In November 2022, we achieved the Investing in Volunteers (IiV) award for good practice in volunteer management, inclusion and involvement across our network of volunteer-run branches in the UK.

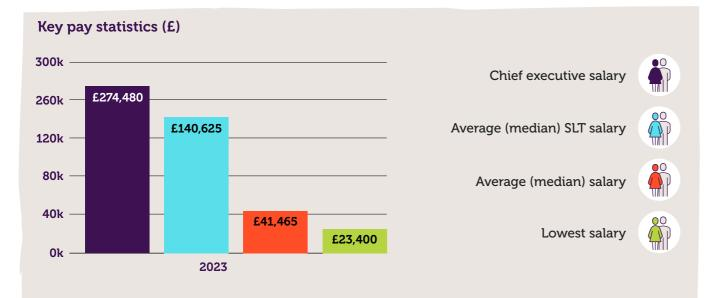
My branch volunteering has provided me with great opportunities to contribute to the shaping of the CIPD agenda, to give back to my profession, and to know that I have a voice."



Sue Heyes, CIPD branch volunteer

Reward and recognition

We continue to pay above the voluntary 'real' London Living Wage and benchmark all salaries externally to ensure our compensation is fair, competitive and reflects our charitable status. We use the same pay benchmarking for our senior leadership team.



Our chief executive earns £7 for every £1 our average employee earns.

- ratio between our chief executive and our lowest earner: 12:1
- ratio between our chief executive and the average (median) employee: 7:1
- ratio between our median senior leader salary and median employee: 3:1

Chief executive remuneration

The remuneration policy for the chief executive consisted of:

- Base salary this was set when the chief executive was first appointed in July 2012 and formally reviewed for the first time in March 2017. The chief executive declined all proposed increases in base salary until July 2018, when he accepted an increase of 2.3%. This was followed by an increase of 4% in July 2022.
- Pension the chief executive did not participate in the CIPD pension scheme during 2022/23.
- Benefits the chief executive received a car allowance, life assurance cover and cover for private medical insurance benefits during 2022/23.

The CIPD does not operate a bonus scheme, or any form of variable pay, for the chief executive.

Our gender and ethnicity pay gaps

Our UK pay gap data collected on 5 April 2023 revealed a median gender pay gap of 12.0% (down from 13.7% in 2022) and a mean gender pay gap of 12.8% (up from 12.4%). Month by month, our median gender pay gap has gone from a high of 12.8% in March 2023 to a low of 7.4% in June 2023.

The same data revealed a 16.8% median ethnicity pay gap (up from 14.5% in 2022) and a 13.1% mean ethnicity pay gap (up from 11.1%). Month by month, our median ethnicity pay gap has gone from a high of 19.9% in October 2022 to a low of 14.1% in June 2023.

This year we achieved no median gender bonus gap (0.0%). Our mean gender bonus gap rose to 52.6% (from 29.4%).

We also achieved no median ethnicity bonus gap (0.0%). Our mean ethnicity bonus gap dropped to 7.5% (from 14.9%).



70% of our workforce is female. For every £1 a man earns, a woman earns 88p (median).



69% of our workforce is white.

For every £1 a white person earns, a person from a minority ethnic group earns 83p (median).

Read our gender and ethnicity pay gap reports at cipd.org/closing-pay-gaps

CIPD Annual Report and Accounts 2022–23 CIPD Annual Report and Accounts 2022–23 SIPD Annual Report Annual Re

Sustaining good governance

Our structure and governance

The Chartered Institute of Personnel and Development is incorporated under Royal Charter and is a registered charity in England, Wales, Scotland and Ireland.

Our charitable purpose, as prescribed by our Charter and Byelaws, is to promote the art and science of the management and development of people for the public benefit.

As a charity, we use the Large Charity Governance Code to guide our governance practice, and we learn from practice in other sectors as we continue to improve.

Board members are charity trustees, with the associated legal responsibilities. Our Charter and Byelaws give the board the authority to exercise all the powers of the organisation and to govern the CIPD in accordance with these documents and charity law.

Charities have a legal obligation to report on how they have carried out their purpose for the public benefit. Other sections of this report demonstrate how we have done this in 2022/23.

Our board of trustees

The Charter and Byelaws set out the composition of the board, allowing for up to 12 members including the president, the treasurer and the vice president of membership and professional development (the officers). Council elects the chair and up to seven remaining trustees. The officers are elected by the annual general meeting (AGM). All trustees serve in a non-executive capacity, with the exception of the chief executive, who is an ex officio member of the board.

All newly appointed trustees are provided with an induction programme, staggered over their first three months in office, and take part in any ongoing training organised for all board members. As required, we arrange specific training to allow each of our trustees to carry out their role.

In September 2022 Sharon Whitehead resigned from the board due to other commitments, and Noel Tagoe was appointed to fill the casual vacancy created, following an open recruitment process.

At our December 2022 AGM, Caroline Stockmann was appointed treasurer, following the end of Shakil Butt's two terms of office. Until April 2023 Caroline was CEO of the Association of Corporate Treasurers and has many years of senior financial and commercial experience.

In April 2023, Andrea Cooper completed one term as a trustee and did not seek re-election for a second term due to a change in her personal circumstances. Brian Walters was elected to the board to replace Andrea at the April 2023 Council meeting, following agreement by the Nominations Committee that the board would benefit from a trustee with a marketing background.

At the same meeting, Noel Tagoe was also elected for his first full term and Nicholas Williams was reelected for a second term.



Baroness Ruby McGregor-Smith CBE President



Valerie Hughes-D'Aeth
Chair of the Board
Nominations Committee chair (to
December 2022)
People, Culture and Remuneration
Committee



Nelarine Cornelius Vice President, Membership and Professional Development



Caroline Stockmann
Treasurer (from December 2022)
Audit and Risk Committee chair (from December 2022)
Investment Working Party (from December 2022)



Peter Cheese Chief Executive Nominations Committee (to December 2022) Investment Working Party



Jonathan Ferrar
Vice Chair/Senior Independent
Director
Audit and Risk Committee
Investment Working Party (to
May 2023)
Board champion - Asia (to
January 2023)



Caroline Nugent
Audit and Risk Committee
Board champion - CIPD Trust
(from April 2023)



Dr Sue Round

Board champion - Middle East
(to January 2023)

People, Culture and
Remuneration Committee (from
January 2023)



CBE
Nominations Committee (to December 2022)
People, Culture and Remuneration Committee chair (from October 2022)



Noel Tagoe
(from September 2022,
confirmed April 2023)
People, Culture and
Remuneration Committee (from
January 2023)

Roard champion - Asia (from January 2023)



Brian Walters (from April 2023)



Nicholas Williams Audit and Risk Committee Board champion - Middle East and North Africa (from January 2023)



Shakil Butt
Treasurer (to December 2022)
Audit and Risk Committee chair (to December 2022)
People, Culture and Remuneration
Committee (to December 2022)
Board champion - Race (to
December 2022)



Board champion - Equality, diversity and inclusion (from January 2023)

Dr Andrea Cooper (to April 2023) Board champion - CIPD Trust (to April 2023)



Sharon Whitehead (to September 2022) Board champion - Ireland (to September 2022) People, Culture and Remuneration Committee chair (to September 2022)

TRUSTEES' REPORT | Our commitments as a responsible organisation

Trustees' responsibilities

The trustees are responsible for ensuring that the CIPD fulfils its purpose and charitable objectives. This includes setting our strategic framework, approving the overall budget and major capital projects, and overseeing the management of our affairs. Day-to-day management of the organisation is delegated to the chief executive and the senior leadership team.

Each year, the trustees must prepare a report (the Trustees' Report) and financial statements in accordance with applicable law and regulations. Charity law requires the trustees to prepare financial statements for each financial year in accordance with United Kingdom Generally Accepted Accounting Practice (United Kingdom Accounting Standards and applicable law).

Under charity law in England and Wales, trustees must not approve the financial statements unless they are satisfied that they give a true and fair view of the state of affairs of the charity and the group and of the group's net income and expenditure for that period. In preparing these financial statements, the trustees must:

- select suitable accounting policies and then apply them consistently
- make judgements and accounting estimates that are reasonable and prudent
- state whether applicable accounting standards have been followed, subject to any material departures disclosed and explained in the financial statements
- prepare the financial statements on a going concern basis unless it is inappropriate to presume that the charity and the group will continue to operate
- observe the methods and principles in the Charities SORP (Statement of Recommended Practice).

The trustees are responsible for keeping adequate accounting records that are sufficient to show and explain the group's transactions and disclose with reasonable accuracy the financial position of the charity and the group and enable them to ensure that the financial statements comply with the Charities Act 2011, the Charities and Trustee Investment (Scotland) Act 2005, regulation 8 of the Charities Accounts (Scotland) Regulations 2006 and with the provisions of the Institute's Charter and Byelaws. They are also responsible for safeguarding the assets of the group and taking reasonable steps for the prevention and detection of fraud and other irregularities.

The trustees are also responsible for the integrity of the corporate and financial information included on our website.

Board activity

The board meets regularly to review delivery of our objectives against the agreed strategy and budget, and to monitor operational performance and risks. The board applies the CIPD's risk appetite statement and framework to this approach.

The board receives quarterly operations reports on the business containing a balanced scorecard of key performance indicators. In 2022/23 the board held six formal meetings. A strategy day was held with the senior leadership team in March 2023 to discuss and refine our strategy and priorities.

During the year, the board reviewed the CIPD Trust's three-year plan, approved our EDI strategy, approved the new Code of Conduct and Ethics, considered matters reserved for the board and the scheme of delegation, and reviewed the serious incident policy. As part of its regular review of our performance, the board received detailed reports on our operations in the Middle East, Asia and Ireland throughout the year.

The board is committed to ensuring that trustees continue to develop the necessary skills and knowledge to lead and direct the organisation. Between January and May 2023, the board undertook a review of its effectiveness, carried out by the independent governance consultant who conducted the last external review in 2020. The review involved completion of a questionnaire by trustees and senior leadership team members, one-to-one interviews, a review of relevant documents, and observation of meetings of the board and its committees. The review found that there had been good progress in some areas, but it was felt that less progress had been made in other areas, and some had deteriorated. The board has discussed the review's findings and an action plan is being developed to address the recommendations.

Committee activity

The board has three standing committees to which it delegates some responsibilities while retaining overall accountability. The board approves the terms of reference for itself and all subcommittees at the beginning of each financial year.

During the year, the board agreed to merge the People, Culture and Remuneration Committee with the Nominations Committee, due to them covering similar areas and to reduce the number of committees. It was also agreed that the Investment Working Party should become a standing committee, given the importance of the decisions it was making on behalf of the board.

Audit and Risk Committee

The Audit and Risk Committee is chaired by the treasurer and provides the board with objective oversight of its financial and non-financial risk and control systems. At its quarterly meetings, it reviews how the CIPD manages its strategic and operational risks.

During the year, the committee reviewed all suppliers with a spend of over £50,000 and the CIPD's internal policies around grants within the authorities and delegations.

The committee approved the CIPD's internal audit plan for 2023, based on the key areas of risk faced by the organisation. Our internal auditors, Sayer Vincent, carried out four audits over the year on strategic planning, risk management, strategic procurement and our customer services department. The committee routinely reviewed the outcomes of internal audits and monitored the implementation of recommendations made as part of the audit reviews.

At each meeting, the committee considered whether any serious incident report should be made to the Charity Commission. There were no reports made over the year.

Nominations Committee

The Nominations Committee was chaired by the board chair and was responsible for board succession planning and recruitment, supported by the institute secretary. Our aim when filling board appointments is to strengthen its overall capability and continue to improve the diversity of its membership.

This year, the committee considered the output of a board skills audit undertaken in June 2022. The audit provided input to the recruitment process used to appoint new trustees following the resignation of Sharon Whitehead and the end of Andrea Cooper's first term.

The committee also reviewed the role profiles for the chair, the officers (president, treasurer and vice president membership and professional development) and the process for the appointment of our first vice chair/senior independent director (SID). These were all approved by the full board.

During the year, the Nominations Committee also reviewed the Chartered Companions process and discussed different progression pathways above Chartered Fellowship.

Following a recommendation from the committee, the board approved the merging of the Nominations Committee with the People, Culture and Remuneration Committee. The first meeting of the new, merged People, Culture and Remuneration Committee was held in December 2022.

People, Culture and Remuneration Committee

The People, Culture and Remuneration Committee (PCRC) is chaired by an independent elected board member and is the only subcommittee that has a CIPD employee as a formal member. Prior to it merging with the Nominations Committee, it reviewed our commission scheme policy and considered how we could support our people during the cost-of-living crisis.

The merged committee has considered our emerging people strategy for the next three years, our approach to reviewing talent and succession planning, our pay philosophy and the link to performance, and agreed a review of our pay structures. The PCRC also received an update on the work we are doing to enhance our employee value proposition and approved a revised whistleblowing policy. At each of its meetings, a report on our people was received, including data on recruitment, attrition, the makeup of our workforce and employee engagement.

The committee also discussed the various ways we recognise people who have made significant contributions to the profession and, as part of this, also approved the 2022 cohort of Chartered Companions for recommendation to the board.

Investment Working Party

During the year, the Investment Working Party (IWP) monitored the performance of the investment portfolio held primarily with two fund managers, CCLA and Tribe, taking into consideration the advice of the CIPD's investment adviser, Asset Risk Consultants (UK) Limited.

The IWP recommended a revision to the investment policy following a review of investment risk and the role of the portfolio. The new policy also strengthened our environmental, social and governance (ESG) provisions to align with our business principles and to introduce exclusions, including adult entertainment, gambling, indiscriminate weapons, the sovereign debt of oppressive regimes, the manufacture of tobacco products and the distribution of tobacco products where revenues exceed 10% of global earnings. The board approved the new policy at its meeting on 13 July 2023.

For the financial year 2023/24, the IWP has been replaced by the Investment Committee, a subcommittee of the board, chaired by Noel Tagoe.

Board and committee meetings attended

Name	Board	Audit and Risk	People, Culture and Remuneration	Nominations
Valerie Hughes-D'Aeth	7 of 7	n/a	4 of 4	1 of 1
Peter Cheese	7 of 7	4 of 4	4 of 4	1 of 1
Nelarine Cornelius	7 of 7	n/a	n/a	n/a
Jonathan Ferrar	7 of 7	3 of 3	n/a	n/a
Ruby McGregor-Smith	2 of 7	n/a	n/a	n/a
Caroline Nugent	7 of 7	3 of 4	n/a	n/a
Sue Round	6 of 7	n/a	2 of 2	n/a
Siobhán Sheridan	6 of 7	n/a	3 of 4	0 of 1
Caroline Stockmann	3 of 3	2 of 2	n/a	n/a
Noel Tagoe	5 of 5	n/a	n/a	n/a
Brian Walters	1 of 1	n/a	n/a	n/a
Nicholas Williams	6 of 7	2 of 3	n/a	n/a
Shakil Butt	4 of 4	2 of 2	2 of 2	n/a
Andrea Cooper	3 of 6	n/a	n/a	n/a
Sharon Whitehead	2 of 2	n/a	1 of 1	n/a

Our leadership team

The leadership team is led by the chief executive. It is responsible for the development of strategy in conjunction with the board, implementation of the strategy and day-to-day operational management of the CIPD.



Peter CheeseChief Executive



Amanda Arrowsmith
Director of People and
Transformation (from
October 2022)



Angela Attah
Director of Legal and
Governance
(Institute Secretary)



David CoxDirector of Digital and
Technology



David D'SouzaDirector of Membership



Jenny GowansDirector of Research,
Policy and Content



Tony OsudeDirector of Commercial and Marketing



Victoria Winkler
Director of Professional
Development



Hugh Andrews
Head of Finance
(to October 2023)
* new Director of Finance
joined October 2023



Georgina Powell
Head of People (to
December 2022)

62 CIPD Annual Report and Accounts 2022–23 CIPD Annual Report and Accounts 2022–23

Our subsidiaries and related parties

The CIPD has four active group companies:

- CIPD Enterprises Ltd, its wholly owned trading subsidiary, which is registered in England and Wales
- CIPD Asia Ltd, which is a not-for-profit wholly owned subsidiary, limited by guarantee and registered in Singapore
- CIPD Middle East FZ LLZ, which is wholly owned by CIPD Enterprises Ltd and registered in Dubai in the United Arab Emirates

CIPD Ireland, a company limited by guarantee in Ireland. See note 2b (page 83) of the financial statements for more detail.

The Charities SORP (FRS 102) requires disclosure of transactions between related parties, details of which are given in note 15 (page 96) to the financial statements.

Our auditors

We reappointed Haysmacintyre LLP as our external auditors following a vote at the December 2022 annual general meeting.

Our professional advisers

Auditors

Haysmacintyre LLP 10 Queen St Pl London EC4R 1AG

Legal advisers

Withers LLP 16 Old Bailey London EC4M 7EG

Bankers

Lloyds Bank plc 3 St George's Road London SW19 4DR

Investment advisers

Asset Risk Consultants (UK) Limited 46 Chancery Lane London WC2A 1JE





Managing our finances

A strong financial performance allows us to continue investing in our membership, improve our services and capabilities, and increase our voice and impact.

Key financial highlights



Income

Our total income was £44.8m in the year, which was 6% up on the previous year.

The largest proportion of our revenue comes from membership subscriptions. During the year, membership numbers increased by 1.6% to 160,297, reflecting the continued attraction of our membership proposition. Fees were increased by a modest 2.3%, significantly below the UK inflation rate, in recognition of the cost-of-living challenges facing members.

We continued to grow our work with employers. Business-to-business (B2B) revenue grew strongly by 29% to £4.9m, with an increase in advisory services, corporate qualifications and assessments. Business-to-consumer (B2C) training delivered increased revenue of £1.7m (up 24%), boosted by growth in sales of our new digital learning products.

Our three offices in Dublin, Dubai and Singapore also had successful trading years, increasing their income over the previous period, with the Middle East region in particular posting strong growth.

Expenditure

Operational costs increased as we expanded activity in line with our growth strategy and were also impacted by inflationary pressures in the economy. This led to a £1.7m operating deficit for the year. Our strong financial position enabled us to absorb these losses as planned. We continued to monitor our financial costs and performance closely, monthly by the senior leadership team and quarterly by the board.

Over the year, we invested £4.9m (compared with £2.9m in 2022) of our designated reserves in strategic projects to improve our websites, digital infrastructure and capabilities. These position us to grow our reach and impact and improve the customer experience for our members and other clients.

Investments

Our investment strategy for our reserves is to achieve growth above market performance without taking undue risks. This has resulted in strong reserves that allow us to plan long term, improving our membership proposition and increasing our reach and impact across the profession.

The market value of investment assets, other than cash held, at the year-end was £22.2m (compared with £24.8m at 30 June 2022). This equates to a gain of £2.1m after taking into account net disposals of £4.7m. Markets remained somewhat volatile, reacting to global inflation, the continued war in Ukraine, and the impact of the UK's mini budget in September. Through the board's Investment Working Party and with the advice of our investment advisers, we monitored the portfolio regularly, meeting at least twice a year with the relevant fund managers to discuss performance.

CIPD Annual Report and Accounts 2022–23 CIPD Annual Report and Accounts 2022–23 (CIPD Annual Report and Accounts 2022–2

Pensions

The CIPD offers all employees in the UK the opportunity to enrol in a group personal pension plan, which is a defined contribution scheme. A similar scheme operates for our employees in Ireland. We also operate a defined benefit pension scheme, which closed to new and existing members in 2012. A professional actuary carried out a triennial valuation of the defined benefit scheme at 1 October 2020. This showed a deficit of £15.4m and that the scheme's assets were sufficient to cover 76% of the accrued benefits. The funding deficit does not represent a current cash commitment; rather, it reflects the long-term funding required as pensions are paid out to members of the scheme, many of whom have not yet retired. In accordance with the triennial valuation, we are funding the deficit over a recovery period to 2032. More details are given in note 12 to the accounts. The triennial valuation as of 1 October 2023 is currently under way.

The actuary carries out a separate annual valuation in line with Financial Reporting Standard (FRS) 102. This is conducted at a different date using different assumptions and therefore results in a different funding deficit. The FRS102 valuation at 30 June 2023 showed a deficit of £7.5m compared with a deficit of £5.2m as at 30 June 2022. The main reasons for the deterioration in the balance sheet position were the impact of higher inflation and a lower return on assets than the discount rate. The CIPD contributed £1.0m to reduce the scheme's deficit during the year.

Reserves

Free financial reserves are those that are available to be spent on our charitable purpose. They exclude the pension deficit, as this represents a long-term funding requirement rather than an immediate cash commitment.

These reserves are held to:

- protect against short-term shortfalls in income
- · protect against short-term unexpected spending
- protect against investment portfolio losses
- protect against extreme circumstances affecting the CIPD's ability to operate
- facilitate longer-term strategic opportunities.

The reserves policy in force during the year required that the CIPD maintain free financial reserves equivalent to a fall in income of between 15% and 20%. Based on the year to 30 June 2023, this would equate to between £6.7m and £9.0m. At 30 June 2023 our free financial reserves were £17.6m.

As a charity, it is also important not to accumulate reserves unnecessarily but to ensure they are used to further our charitable purpose. At its meeting on 14 September 2023, trustees approved a revision to the reserves policy to require that the CIPD should not hold more than six months' expenditure as free financial reserves, as well as maintaining a minimum free reserves level of 15% to 20% of income. Based on the year to 30 June 2023, six months' expenditure would equate to £23.3m.

Going concern

We have set out above a review of the CIPD's financial performance during the year and its reserves position at the end of the year. Our planning process, including financial projections, has taken into consideration the current economic climate – in the UK, Ireland, the Middle East and Asia – as well as the market environment in which we operate and its potential impact on our various sources of income and planned expenditure.

We have a reasonable expectation that we have adequate resources to continue in operational existence for the foreseeable future. We believe that there are no material uncertainties that call into doubt the CIPD's ability to continue in operation. Accordingly, the accounts have been prepared on the basis that the CIPD is a going concern.

Managing our risks

The board is responsible for overseeing the effectiveness of risk management throughout the organisation. It also approves our risk appetite, which sets out which areas of risk we are intolerant of and which areas we will accept in pursuit of our charitable purpose. Our risk appetite informs behaviours and decision-making at all levels of the organisation.

The board considers current and potential risks in line with our risk appetite in all its deliberations. The more in-depth review of our corporate risks is delegated to the Audit and Risk Committee. Day-to-day responsibility for risk management sits with members of the senior leadership team. They are responsible for overseeing operational risks in their areas and for collectively identifying and managing our corporate risks.

Risk evaluation and response

RISK AND IMPACT

We evaluate each risk based on its potential impact on achieving our objectives and the likelihood of it occurring, given any current controls in place. We apply this approach consistently throughout the organisation but use different thresholds for measuring the impact of corporate and team risks.

The following table sets out some of our key risks.

MITIGATION

Insufficient capacity, capability and prioritisation hampers our ability to deliver and market new products and services that meet the requirements of existing and new customers.

Impact: We don't achieve growth and impact plans, and market expansion is hindered.

- Our business transformation team is focused on execution and change management, and our internal governance processes have clear criteria to support prioritisation.
- We are developing our ability to manage overall resources and prioritise capability needs across the organisation.
- We are considering future capability needs and our workforce strategy.
- We are building a clearer performance culture, accountabilities and agile working practices.
- We are testing and gathering customer insights and broader market intelligence to help us align to customer requirements.

Challenge to the perceived relevance of membership to employers, especially Chartered Membership, and of the HR profession as a whole.

Challenge to the perceived importance of the Profession Map and CIPD qualifications.

Competition from the growth of new training providers, online communities, local HR institutes, etc.

Impact: Decline in membership and/or student numbers.

- We continue to monitor the competitive landscape to isolate short-term economic impacts and longer-term signals about the relevance of the profession.
- Our connections to senior leaders in the profession and other membership bodies help us stay attuned to sentiment regarding the CIPD and broader market change.
- We continue to react to market changes and ensure our evidence, research and key messages are up to date and well understood
- We ensure changes in the profession are reflected in our Profession Map and qualifications, and a full review of the membership model and assessment process is progressing to plan.

RISK AND IMPACT

Inadequate response to current events, missing the opportunity to give clear messaging on ways of working and the criticality of the people profession in business decisions, and to demonstrate our relevance, particularly in response to recent developments in generative AI and the potential negative impact it could have on the HR profession.

Impact: Damage to the profession and/ or exposure to gaps; long-term decline in membership and an inability to fulfil our charitable purpose.

Ongoing information security threats and vulnerabilities, user errors, system errors, mismanagement of information, data theft and ransomware, with significant increased threat of cyber-attack due to the Ukraine crisis.

Impact: Reputational, financial, legal, regulatory, or contractual compliance damage, client, and partner loss.

MITIGATION

- Our established approach to responding to events allows us to produce timely, relevant content across all channels and to speak publicly about what needs to change.
- Our crisis communication plans ensure appropriate and timely response to unexpected but relevant external events.
- We continue to refine Our Voice 2025 Framework and ways of working to ensure our mid- to longer-term work focuses on the areas likely to lead and promote the profession and create change in the world of work.
- We measure our impact and reach and have seen positive results from our Net Promotor Score, press coverage and analytics support.
- Our external research and information on generative AI are on our website.
- We have cybersecurity insurance in place and were vulnerabilities, user errors, system errors, mismanagement of information, data

 We have cybersecurity insurance in place and were reaccredited with Cyber Essentials Plus in January 2023.

 All our technology partners must meet this standard.
 - Our people are provided with GDPR and cybersecurity training and are reminded to be alert to cybercrime and how to minimise cybersecurity risk.
 - We subscribe to global networks which report attacks to ensure we proactively block potential breaches, and we run major incident testing.
 - Multi-factor authentication is deployed across all CIPD accounts to prevent hijacking, and our new IT service management system monitors our estate.
 - We're rolling out a database to departments to record access rights and asset ownership, as part of our exit process.
 - We're investigating interdependencies between applications, internal and external systems to capture future risks, and report on key performance indicators each month to manage cybersecurity risk.

RISK AND IMPACT

An inability to identify, attract and retain people with the right skills, especially in certain fields of employment where salaries continue to rise.

Impact: Capacity and delivery issues which lead to an inability to drive change and deliver our strategy.

MITIGATION

- We continuously review our required skills, resulting in training and new role creation as appropriate.
- We are considering flexing of recruitment and retention, to expedite filling key roles and retaining key staff.
- We have developed our employer value proposition and broadened our recruitment pool geographically.
- Activities for talent review and succession planning are under way and now form part of our annual cycle.

Loss of organisational cohesion and integration from the change to a hybrid working model.

Impact: Management and inclusion challenges result in poor productivity.

- Our focused programme of consultation and engagement with our people, delivered by a multidisciplinary project team and supported by external specialist consultants, ensures that we are regularly listening to feedback and remain responsive using a 'test, learn and adapt' model.
- Line managers continue to be mindful of the impact of hybrid working on productivity, output and our people's wellbeing.

By order of the board

Angela Attah LLB FCG

Institute Secretary

9 January 2024

Independent auditor's report

Independent auditor's report to the trustees of the Chartered Institute of Personnel and Development

Opinion

We have audited the financial statements of the Chartered Institute of Personnel and Development for the year ended 30 June 2023 which comprise the Consolidated Statement of Financial Activities, Group and Charity Balance Sheets, Consolidated Cashflow Statement and notes to the financial statements, including a summary of significant accounting policies. The financial reporting framework that has been applied in their preparation is applicable law and United Kingdom Accounting Standards, including Financial Reporting Standard 102 *The Financial Reporting Standard applicable in the UK and Republic of Ireland* (United Kingdom Generally Accepted Accounting Practice).

In our opinion, the financial statements:

- give a true and fair view of the state of the group's and of the parent charity's affairs as at 30 June 2023 and of the group's net movement in funds for the year then ended;
- have been properly prepared in accordance with United Kingdom Generally Accepted Accounting Practice; and
- have been prepared in accordance with the requirements of the Charities Act 2011.

Basis for opinion

We have been appointed as auditor under section 144 of the Charities Act 2011 and report in accordance with the Act and relevant regulations made or having effect thereunder. We conducted our audit in accordance with International Standards on Auditing (UK) (ISAs (UK)) and applicable law. Our responsibilities under those standards are further described in the Auditor's responsibilities for the audit of the financial statements section of our report. We are independent of the group in accordance with the ethical requirements that are relevant to our audit of the financial statements in the UK, including the FRC's Ethical Standard, and we have fulfilled our other ethical responsibilities in accordance with these requirements. We believe that the audit evidence we have obtained is sufficient and appropriate to provide a basis for our opinion.

Conclusions relating to going concern

In auditing the financial statements, we have concluded that the trustees' use of the going concern basis of accounting in the preparation of the financial statements is appropriate.

Based on the work we have performed, we have not identified any material uncertainties relating to events or conditions that, individually or collectively, may cast significant doubt on the group's ability to continue as a going concern for a period of at least twelve months from when the financial statements are authorised for issue.

Our responsibilities and the responsibilities of the trustees with respect to going concern are described in the relevant sections of this report.

Other information

The trustees are responsible for the other information. The other information comprises the information included in the Trustees' Report. Our opinion on the financial statements does not cover the other information and, except to the extent otherwise explicitly stated in our report, we do not express any form of assurance conclusion thereon.

In connection with our audit of the financial statements, our responsibility is to read the other information and, in doing so, consider whether the other information is materially inconsistent with the financial statements or our knowledge obtained in the audit or otherwise appears to be materially

INDEPENDENT AUDITOR'S REPORT

misstated. If we identify such material inconsistencies or apparent material misstatements, we are required to determine whether there is a material misstatement in the financial statements or a material misstatement of the other information. If, based on the work we have performed, we conclude that there is a material misstatement of this other information, we are required to report that fact. We have nothing to report in this regard.

Matters on which we are required to report by exception

We have nothing to report in respect of the following matters in relation to which the Charities (Accounts and Reports) Regulations 2008 require us to report to you if, in our opinion:

- adequate accounting records have not been kept by the parent charity, or returns adequate for our audit have not been received from branches not visited by us; or
- · sufficient accounting records have not been kept; or
- the parent charity financial statements are not in agreement with the accounting records and returns;
 or
- we have not received all the information and explanations we require for our audit.

Responsibilities of trustees for the financial statements

As explained more fully in the trustees' responsibilities statement [set out on page 60], the trustees are responsible for the preparation of the financial statements and for being satisfied that they give a true and fair view, and for such internal control as the trustees determine is necessary to enable the preparation of financial statements that are free from material misstatement, whether due to fraud or error.

In preparing the financial statements, the trustees are responsible for assessing the group's and the parent charity's ability to continue as a going concern, disclosing, as applicable, matters related to going concern and using the going concern basis of accounting unless the trustees either intend to liquidate the group or the parent charity or to cease operations, or have no realistic alternative but to do so.

Auditor's responsibilities for the audit of the financial statements

Our objectives are to obtain reasonable assurance about whether the financial statements as a whole are free from material misstatement, whether due to fraud or error, and to issue an auditor's report that includes our opinion. Reasonable assurance is a high level of assurance, but is not a guarantee that an audit conducted in accordance with ISAs (UK) will always detect a material misstatement when it exists. Misstatements can arise from fraud or error and are considered material if, individually or in the aggregate, they could reasonably be expected to influence the economic decisions of users taken on the basis of these financial statements.

Irregularities, including fraud, are instances of non-compliance with laws and regulations. We design procedures in line with our responsibilities, outlined above, to detect material misstatements in respect of irregularities, including fraud. The extent to which our procedures are capable of detecting irregularities, including fraud is detailed below:

Based on our understanding of the group and the environment in which it operates, we identified that the principal risks of non-compliance with laws and regulations related to Charities Act 2011, the Charity's Royal Charter and GDPR, and we considered the extent to which non-compliance might have a material effect on the financial statements. We also considered those laws and regulations that have a direct impact on the preparation of the financial statements such as the Charities Act 2011, the Charity's Royal Charter, payroll tax and sales tax.

We evaluated management's incentives and opportunities for fraudulent manipulation of the financial statements (including the risk of override of controls). Audit procedures performed by the engagement team included:

INDEPENDENT AUDITOR'S REPORT

- Inspecting correspondence with regulators and tax authorities;
- Discussions with management including consideration of known or suspected instances of noncompliance with laws and regulation and fraud;
- Evaluating management's controls designed to prevent and detect irregularities;
- Identifying and testing journals, in particular journal entries posted with unusual account combinations, postings by unusual users or with unusual descriptions; and
- Challenging assumptions and judgements made by management in their critical accounting estimates

Because of the inherent limitations of an audit, there is a risk that we will not detect all irregularities, including those leading to a material misstatement in the financial statements or non-compliance with regulation. This risk increases the more that compliance with a law or regulation is removed from the events and transactions reflected in the financial statements, as we will be less likely to become aware of instances of non-compliance. The risk is also greater regarding irregularities occurring due to fraud rather than error, as fraud involves intentional concealment, forgery, collusion, omission or misrepresentation.

A further description of our responsibilities for the audit of the financial statements is located on the Financial Reporting Council's website at: www.frc.org.uk/auditorsresponsibilities. This description forms part of our auditor's report.

Use of our report

This report is made solely to the charity's trustees, as a body, in accordance with section 144 of the Charities Act 2011 and regulations made under section 154 of that Act. Our audit work has been undertaken so that we might state to the charity's trustees those matters we are required to state to them in an Auditor's report and for no other purpose. To the fullest extent permitted by law, we do not accept or assume responsibility to anyone other than the charity's trustees as a body for our audit work, for this report, or for the opinions we have formed.

Haysmacintyre LLP

Statutory Auditors 10 Queen Street Place, London, EC4R 1AG

Haysmacintyre LLP is eligible to act as an auditor in terms of section 1212 of the Companies Act 2006

| 73

CONSOLIDATED STATEMENT OF FINANCIAL ACTIVITIES FOR THE YEAR ENDED 30 JUNE 2023

Financial statements

Consolidated statement	t of financial activities	Note	General fund	Designated fund	Restricted fund	Total 2023	Total 2022
			£'000	£′000	£'000	£′000	£′000
Income from:							
Charitable activities To advance the management and development of people through:							
	Membership services and education		30,287	_	_	30,287	29,960
	Research		15	15	197	227	150
	Branches		206	_	_	206	106
Other trading activities				_			
	Commercial income	2(b)	14,254	3	_	14,257	12,097
Investments		2(c) _	36	_	_	36	38
Total income		_	44,798	18	197	45,013	42,351
Expenditure on:							
Raising funds		2(a)					
	Commercial expenditure		(10,434)	_	_	(10,434)	(9,195)
	Investment management costs		(25)	_	_	(25)	(35)
Charitable activities		2(a)					
	Membership services and education	ı	(28,358)	(3,826)	_	(32,184)	(26,191)
	Research		(5,557)	(834)	(158)	(6,549)	(5,978)
	Branches		(2,156)	(280)	_	(2,436)	(1,921)
Total expenditure		_	(46,530)	(4,940)	(158)	(51,628)	(43,320)
Net income/(expenditure gains and losses on investigation)		_	(1,732)	(4,922)	39	(6,615)	(969)
	Net gains/(losses) on investments	7	2,140	_	_	2,140	(755)
Net income/(expenditu	re)	_	408	(4,922)	39	(4,475)	(1,724)
	Transfers between funds	11	_	_	_	_	_
Net incoming/(outgoing other recognised gains			408	(4,922)	39	(4,475)	(1,724)
Other recognised gains	/(losses)						
	Actuarial gains/(losses) on defined benefit pension scheme	12	(3,136)	-	_	(3,136)	6,804
	Gains/(losses) on revaluation of overseas subsidiaries		801	-	-	801	414

(1,927)

22,153

20,226

(4,922)

4,548

(6,810)

24,871

5,494

26,187

31,681

The statement of financial activities includes all recognised gains and losses for the year.

Net movement in funds
Reconciliation of funds

Net fund balances brought forward

Net fund balances carried forward

CONSOLIDATED GROUP AND CHARITY BALANCE SHEETS AT 30 JUNE 2023

	Note	Group			Instit	ute
		2023	2022		2023	2022
		£'000	£'000		£′000	£'000
Fixed assets						
Tangible assets	5	6,662	6,997		6,517	6,782
Intangible assets	6	2,321	2,294		2,321	2,294
Investments	7 -	22,437	26,517	_	25,437	29,517
	_	31,420	35,808	_	34,275	38,593
Current assets						
Stocks		_	_		_	-
Debtors	8	9,112	6,587		5,121	5,328
Cash at bank and in hand	9_	4,460	7,126	_	2,401	2,807
		13,572	13,713		7,522	8,135
Creditors						
Amounts falling due within one year	10	(12,604)	(12,690)	_	(10,798)	(9,790)
Net current assets/(liabilities)	_	968	1,023	_	(3,276)	(1,655)
Net assets excluding pension liability		32,388	36,831		30,999	36,938
Provisions	13	(59)	_		_	_
Defined benefit pension scheme liability	12	(7,458)	(5,150)		(7,458)	(5,150)
Net assets including pension liability	- -	24,871	31,681	-	23,541	31,788
Funds						
General fund	11	27,684	27,303		26,403	27,410
Pension liability		(7,458)	(5,150)		(7,458)	(5,150)
Net general funds	_	20,226	22,153	_	18,945	22,260
Designated funds	11	4,548	9,470		4,548	9,470
Net unrestricted funds	_	24,774	31,623	_	23,493	31,730
Restricted funds	11	97	58		48	58
Total funds	_	24,871	31,681	_	23,541	31,788
	-			-		

The financial statements were approved and authorised for issue by the trustees on 9 January 2024 and were signed on their behalf by:

Valerie Hughes-D'Aeth Chair of the Board

Caroline Stockmann Treasurer

The notes on pages 78–98 form part of these financial statements.

CONSOLIDATED CASHFLOW STATEMENT FOR THE YEAR ENDED 30 J	UNE 2023		
	Note	2023	2022
		£′000	£'000
Net cash flows from operating activities		(8,374)	(1,235)
Cash flows from investing activities			
Income from investments	2(c)	15	37
Interest received	2(c)	20	1
Proceeds from the sale of tangible fixed assets	5	_	_
Purchase of tangible fixed assets	5	(289)	(162)
Development of intangible fixed assets	6	(256)	(349)
Proceeds from sale of investments	7	6,262	24,379
Purchase of investments	7	(1,576)	(25,827)
(Increase)/decrease in cash deposits (investment asset)	7	1,534	2,619
Net cash provided by/(used in) investing activities	_	5,710	698
Cash flows from financing activities:			
Cash removed from/(added to) bank deposits with more than 24 hours' notice			
Change in cash and cash equivalents in the year	_	(2,665)	(537)
Cash and cash equivalents at the beginning of the year		7,125	7,663
Cash and cash equivalents at the end of the year	9	4,460	7,126
Notes to the cashflow statement			
(a) Reconciliation of net income to net cashflow from operating activities			
Net Income		(4,475)	(1,724)
Depreciation charge – tangible assets	5	575	516
(Gains)/losses on investments	7	(2,140)	755
(Gains)/losses on disposal of tangible fixed assets	7	49	221
(Gains)/losses on disposal of intangible fixed assets		4	_
Dividend, interest and rents from investments	2(c)	(35)	(38)
Depreciation charge – intangible assets	6	226	110
Foreign exchange reserves movement		801	405
Payment to pension scheme per funding plan	12	(1,000)	(1,225)
Non-actuarial increase in pension liability	12	172	239
Decrease/(increase) in debtors	8	(2,525)	(1,340)
Increase/(decrease) in creditors	10	(85)	891
Increase/(decrease) in provisions	13	59	(45)
Net cashflows from operating activities	_	(8,374)	(1,235)
	_		_
(b) Analysis of cash and cash equivalents			
(b) Analysis of cash and cash equivalents Cash in hand	9	4,460	7,126

NOTES TO THE FINANCIAL STATEMENTS FOR THE YEAR ENDED 30 JUNE 2023

1 Principal accounting policies

(a) Basis of accounting

The financial statements have been prepared under the historical cost convention modified by the revaluation of investments and in accordance with the Financial Reporting Standard applicable to the UK and the Republic of Ireland (FRS102) and the Statement of Recommended Practice applicable to charities preparing their accounts in accordance with the Financial Reporting Standard applicable in the UK and Republic of Ireland FRS 102 – effective 1 January 2019 – and the requirements of the Charities Act 2011. The functional currency of the CIPD is considered to be GBP because that is the currency of primary economic environment in which the group operates.

There are no material uncertainties that call into doubt the CIPD's ability to continue in operation. Accordingly, the financial statements have been prepared on a going concern basis, as discussed within the Trustees' Report.

(b) Consolidation

The group financial statements include the results of the CIPD, its branches and its subsidiaries, which are consolidated on a line- by-line basis. Please refer to note 2(b) to the accounts for the results for the trading subsidiaries. Note 11 sets out the movements in the Institute's funds, including incoming and outgoing resources.

CIPD Enterprises Ltd entered into a profit-share arrangement with Avado to offer digital qualifications to the market, which ended during the year. As guided by the Charity SORP (FRS 102), the arrangement has been reported as a jointly controlled operation which requires the consolidated accounts of both parties to recognise assets that each party controls and liabilities incurred, with expenses incurred and share of income.

The results of overseas subsidiaries and branches have been translated into sterling using exchange rates prevailing at the balance sheet date. Exchange differences arising from retranslating the opening net investment in overseas subsidiaries at the closing exchange rates are recorded as movements in the general fund.

(c) Income

All income, including investment income, is accrued and included in the Statement of Financial Activities when the group is entitled to the income, receipt is probable, and the amount can be quantified reliably. Income received relating to future accounting periods is deferred and recognised as a creditor within the balance sheet. Income from subscriptions, which is our largest individual source of income, is recognised referring to the period over which the subscription relates.

Volunteers continue to be an integral part of the CIPD, working with us across the organisation in every area of our work. Their wide spectrum of skills, experience and expertise strengthens our organisation by enabling us to better support our members and engage the wider HR community in what we do. On a wider community level, many CIPD members volunteer their experience in our community investment programmes. Our branch volunteers use their skills to promote the CIPD and give back to the profession, with a number of members acting as mentors in our Steps Ahead Mentoring programme and others engaged with our Enterprise Adviser programme run by the Careers and Enterprise Company.

In accordance with the SORP, no monetary value has been attributed to the work of volunteers, though their involvement is considered vital to the activities of the charity.

(d) Expenditure

Membership and education includes the costs of administering and providing direct services to members, developing professional standards, providing educational services to members, and supporting educational centres which offer the Institute's qualifications. Commercial activities are disclosed as charitable where they are deemed to give rise to direct membership benefit.

Research includes the cost of commissioning and undertaking research and the dissemination of research and practical information to members and the public.

Branches include the central and local costs of the Institute's branch network, which offers CPD and networking events for members nationwide.

Commercial activities, through our strategic partnerships, comprise a courses and conferences programme, a publishing facility for books and training materials, and an HR consultancy business for organisations. It also manages the relationship with the publisher of the CIPD's journal, *People Management*.

Investment management costs include fees paid to the Institute's investment advisers and fund managers.

Support costs such as general management, governance, human resources, finance, information systems, strategy, performance and premises costs are allocated across the various categories of our expenditure. The basis of allocation has been explained in note 2(a) to the accounts.

(e) Operating leases

Payments in respect of operating leases are charged to the Statement of Financial Activities over the life of the lease on a straight-line basis.

(f) Fixed assets, depreciation and amortisation

Tangible assets

Tangible assets are stated at cost net of depreciation and any provisions for impairment.

Depreciation is provided on a straight-line basis on the cost of fixed assets to write them down to their estimated residual values over their expected useful lives. No depreciation is provided on freehold land or assets under construction. The depreciation period for other assets is shown below.

Office equipment	3-4 years
Freehold buildings (from date of first use)	25 years
Leasehold buildings (from date of first use)	Over life of lease

Assets with a cost below £2,500 are not capitalised.

Intangible assets

Intangible assets are stated at cost net of depreciation and any provisions for impairment.

Depreciation is provided on a straight-line basis on the cost of fixed assets to write them down to their estimated residual values over their expected useful lives.

Website development costs	3 years
Developed IT hardware/software	5 years

Website planning costs are charged to the Statement of Financial Activities as incurred. Other website costs are capitalised as a fixed asset only where they lead to the creation of an enduring asset delivering tangible future benefits whose value is at least as great as the amount capitalised. An impairment review is undertaken of the net asset value of the website at each balance sheet date. Expenditure to maintain or operate the developed website is charged to the Statement of Financial Activities.

Costs incurred in the development of new web-based commercial products are depreciated on a standard cost of goods sold basis over the shorter of three years or the estimated useful economic life of the products concerned.

Developed IT hardware/software relates to our membership and finance systems.

(g) Investments

Investments are stated in the balance sheet at market value. Realised and unrealised gains and losses in the year based on market value are recognised in the Statement of Financial Activities. Investment properties are shown at trustees' estimate of their open market valuation using a nationally available house price index calculator. Bank interest is accounted for on a receivable basis; other investment income is accounted for when received.

Investments in subsidiary undertakings are included at cost or fair value at acquisition, subject to any impairment.

Liquid resources are funds held at bank which require more than 24 hours' notice to access.

(h) Financial instruments

Financial assets and financial liabilities are recognised when the group becomes a party to the contractual provisions of the instrument. All financial assets and liabilities are initially measured at transaction price (including transaction costs). The group only has financial assets and financial liabilities of a kind that qualify as basic financial instruments. With the exception of fixed asset investments, basic financial instruments are initially recognised at transaction value and subsequently measured at their settlement value.

Trade and other debtors are recognised at the settlement amount due after any discount offered and net of impairment losses. Prepayments are valued at the amount prepaid, net of any trade discounts due. Creditors and provisions are recognised where the group has a present obligation resulting from a past event that will probably result in the transfer of funds to a third party, and the amount due to settle the obligation can be measured or estimated reliably. Creditors and provisions are normally recognised at their settlement amount after allowing for any trade discounts due.

(i) Pension schemes

The CIPD Group Personal Pension Plan and the CIPD Money Purchase Pension Plan are UK-based defined contribution schemes. The Institute also makes contributions to defined contribution schemes for its staff in Ireland. The charges to the Statement of Financial Activities for defined contribution schemes are the amounts payable in respect of the accounting year.

The CIPD Staff Retirement Scheme is a defined benefit scheme. It is accounted for in accordance with FRS 102. The notional net interest charge on the FRS 102 deficit, the expected return on assets and the current service cost have been allocated across the resources expended categories based on pensionable payroll. Scheme assets are measured at fair values. Scheme liabilities are measured on an actuarial basis using the projected unit method and are discounted at appropriate high-quality corporate bond rates that have terms to maturity approximating to the terms of the related liability. Appropriate adjustments are made for actuarial gains or losses which are recognised in other recognised gains and losses in the Statement of Financial Activities.

(j) Taxation

The CIPD is a registered charity and its income is applied solely for charitable purposes. As a result, it is entitled to rely upon the taxation exemption granted by the Corporation Tax Act 2010. Where possible, the profits of the CIPD's trading subsidiaries are donated to the CIPD under Gift Aid.

(k) Fund accounting

The Institute has various types of funds for which it is responsible, and which require separate disclosure. These are as follows:

General fund

This contains funds that are spent at the discretion of the trustees in furtherance of the objects of the charity and includes reserves in line with our policy to maintain sufficient realisable reserves to cover the estimated cash impact of a pessimistic financial scenario.

Designated funds

The Institute may at its discretion set aside funds for specific purposes that would otherwise form part of the general reserves of the organisation. The Institute sets aside funds, supported by cash and investments, in respect of a variety of activities that are explained in more detail below. As such, they are not available for other purposes. Designated funds are listed in note 11 to the accounts.

Restricted funds

The Institute may, from time to time, receive funds from external sources for specific purposes. These funds are not available for other purposes and are segregated in our accounts. Restricted funds are listed in note 11 to the accounts.

(I) Critical accounting judgements and key sources of estimation uncertainty

In the application of the group's accounting policies described above, the trustees are required to make judgements, estimates and assumptions about the carrying amounts of assets and liabilities that are not readily apparent from other sources. These estimates, judgements and assumptions are made based on a combination of past experience, professional expert advice and other evidence that is relevant to the particular circumstance. The following area is considered to involve the critical judgements and sources of estimation uncertainty when applying the group's accounting policies.

Pension liability

Estimates of the net pension liability depend on a number of complex judgements relating to the discount rate used, changes in retirement ages and mortality rates. The group engages a firm of actuaries to provide expert advice about the assumptions made and the effect on the pension liability of changes in these assumptions.

(m) Public benefit

The Institute's charitable objects include the promotion of the art and science of the management and development of people for the public benefit. Details on how the Institute delivers public benefit are included in the Trustees' Report.

2a Expenditure	Direct	Support	Total	Total
	costs	costs	2023	2022
	£'000	£'000	£'000	£'000
Raising funds Commercial activities Investment management	6,465	3,969	10,434	9,195
	25	_	25	35
Charitable activities Membership and education Research Branches	25,456	6,728	32,184	26,191
	5,239	1,310	6,549	5,978
	1,944	492	2,436	1,921
Total	39,129	12,499	51,628	43,320

Allocation of support costs	Directors, Strategy and Secretariat	ΙΤ	Finance	HR	Premises	Governance	Total	Total
	£'000	£'000	£'000	£'000	£'000	£'000	£'000	£'000
Raising funds								
Commercial activities	162	2,840	458	15	476	18	3,969	3,843
Investment management	_	_	-	_	_	_	_	_
Charitable activities								
Membership and education	1,146	4,140	669	17	736	20	6,728	6,546
Research	225	813	131	3	134	4	1,310	1,420
Branches	88	318	51	1	33	1	492	452
	1,621	8,111	1,309	36	1,379	43	12,499	12,261
Total 2022	1,560	6,161	1,336	1,807	1,317	80		12,261

Basis of apportionment

Directors, Strategy and Secretariat
IT
Proportion of unrestricted cost of charitable activity excl commercial activity allocation
Proportion of unrestricted cost of charitable activity excl commercial activity allocation
Proportion of unrestricted cost of charitable activity excl commercial activity allocation
Proportion of unrestricted cost of charitable activity excl commercial activity allocation
Staff time
Premises
Governance
Staff time

CIPD institute audit fees of £33k (2022: £44k) are included within governance support costs. In addition, audit fees of £38k (2022: £7k) relating to other group entities are included within finance support costs. £23k (2022: £15k) of internal audit fees and £15k (2022: £3k) of branch council costs are included within directors, strategy and secretariat support costs.

Total resources expended includes:	2023	2022
	£'000	£'000
Auditor's remuneration:		
Audit fees – current year provision	71	51
Other services	12	29
Operating lease rentals Plant and machinery Other assets, including land and buildings	_ 194	- 180
Depreciation	801	626

2b Subsidiary companies

(i) At the balance sheet date, the CIPD owned the entire ordinary share capital (where applicable) of the following subsidiary undertakings:

	CIPD Enterp	rises Ltd	CIPD Asia Lt	td	CIPD Middle	East FZ LLC1	CIPD Ireland	d^2
Country of registration	England and Wales		Singapore		Dubai		Ireland	
Immediate holding co.	CIPD		CIPD		CIPD Enterp	rises Ltd	CIPD	
Holding	3,000,000 £1	L shares	Limited by g	uarantee	14,800 AED	1,000 shares	Limited by g	uarantee
Activity	Training, ever publishing a developmen via organisat training and	nd the It of people	Promotion of membership and the management and development of people Promotion of membership and the management and development of people		and the	Promotion o membership managemen developmen	and the	
	2023	2022	2023	2022	2023	2022	2023	2022
	£'000	£'000	£'000	£'000	£'000	£'000	£'000	£'000
Total assets	6,634	7,779	330	1,422	2,689	3,595	336	601
Total liabilities	3,353	4,498	705	1,842	(617)	1,047	220	135
	3,281	3,281	(375)	(420)	3,306	2,547	116	466
Represented by:								
Share capital	3,000	3,000	_	_	3,108	3,031	_	_
Reserves	281	281	(375)	(420)	198	(484)	116	466
Results for the year: Income ³	8,579	7.731	1,104	994	3,291	2,047	1,335	1,329
Expenditure	8.083	6,320	1.154	898	2.591	1.482	1,333	1,323
Net profit/(loss)	496	1,411	(51)	96	700	565	(8)	103
[.50	_,	(32)	30	. 30	230	(0)	_30
Gift Aided to the CIPD	(496)	(1,411)	_	_	-	-	_	_
Retained in subsidiary	_	_	(51)	96	700	565	(8)	103

- 1 CIPD Middle East FZ LLC was incorporated on 13 August 2015 as a Free Zone Limited Liability company and operates in the UAE under a licence issued by the Government of Dubai, Dubai Creative Cluster Authority. The entity is licensed to provide services mainly related to HR consultancy.
- 2 CIPD Ireland became its own independent company on 1 July 2020. It was started with a loan of €462,411 and is a company limited by guarantee. This is its second year of trading, and it may remain a commercial-led company as its charitable status is still under review.
- 3 Commercial income and expenditure in the Consolidated Statement of Financial Activities is derived from our UK trading arm, CIPD Enterprises Ltd, with the following adjustments: commercial income also includes inward sponsorship of CIPD events, which is recorded in the accounts of the Institute. Commercial expenditure includes a higher apportionment of support costs than included in CIPD Enterprises' standalone accounts.
 - (i) During the year, there were several transactions between group companies, relating to either (a) expenditure paid by the CIPD or CIPD Enterprises Ltd on behalf of another group company and recharged to them, or (b) internal operational costs incurred by the CIPD or CIPD Enterprises Ltd and apportioned to other group companies as appropriate. These transactions were as follows:
- (ii) Subsequent events no significant subsequent events have been identified in any of the group companies since 30 June 2023.

Total Expenditure includes:	Transactions during the year	Balance outstanding at year end
Assessment of the first CIRD	£′000	£'000
Amounts due to the CIPD:		
from CIPD Middle East FZ LLC	(524)	(900)
from CIPD Asia Ltd	(275)	549
from CIPD Enterprises Ltd	(1,381)	(982)
from CIPD Ireland	(325)	24

2c Investment income

	2023 £′000	2022 £′000
Bank interest	20	1
Income from investment property	16	37
	36	38

3 Staffing (excluding trustees)

	2023 £'000	2022 £'000
Salaries	20,035	17,787
Social security costs	1,920	1,563
Pension costs	1,697	1,488
Benefits in kind	336	295
	23,988	21,133

The pension costs shown above include the service cost for the year for the CIPD Staff Retirement Scheme and the actual payments made into defined contribution schemes.

Excluding the chief executive (note 4 below), higher-paid employees were remunerated as follows

	2023	2022
	number	number
£60,000-£69,999	27*	21
£70,000-£79,999	20	16
£80,000-£89,999	14	6
£90,000-£99,999	7	2
£100,000-£109,999	3	3
£110,000-£119,999	5	2
£120,000-£129,999	1*	1
£130,000-£139,999	1	1
£140,000-£149,999	0	3*
£150,000-£159,999	2	1
£160,000-£169,999	1	0
£170,000-£179,999	1	0

^{*} The bandings marked with an asterisk include redundancy payments for certain individuals and hence do not constitute the normal or ongoing compensation.

Of the higher-paid employees, 8 (2022: 9) were members of the CIPD Staff Retirement Scheme. The Institute contributed. £376,000 into the defined contribution schemes for 74 of the higher-paid employees (2022: £456,000 for 56 employees).

In 2023, the key management personnel of the charity comprised the trustees and senior leadership team (SLT) – the chief executive, the director of membership, the director of commercial and marketing, the director of legal and governance, the director of digital and technology, the director of professional development, the director of research policy and content, and, for part of the year, the director of people and transformation.

SLT represents the key management personnel less the trustees.

The total employee benefits of the senior leadership team (excluding the chief executive) were £1,137,000 (2022: £1,006,000).

The average monthly number of employees during the year was 412 (2022: 385), representing a full-time equivalent of 393 (2022: 363).

The average monthly number of employees working in charitable activities, including support and management and administration, was 283 (2022: 264), and 129 (2022: 121) employees worked in activities for generating funds.

The cost of general agency support and consultants was £2,224,000 (2022: £1,750,000), mainly in relation to the delivery of strategic projects and IT activities.

Redundancy and termination payments totalled £39,000 (2022: £144,000).

Per charities SORP (page 80, 9.26 Disclosure of staff costs and employee benefits), 'employee benefits' includes social security costs.

4 Trustees' emoluments

	2023 £'000	2022 £'000
Chief executive (only paid trustee)		
Salary	274	264
Variable performance bonus	_	_
Pension contributions	_	_
Benefits in kind	1	7
Emoluments	275	271

Details on how the chief executive's remuneration is determined are given in the Trustees' Report on page 57. The figures above represent the emoluments of the chief executive for that role, not as a trustee.

The other members of the Board of Trustees receive no remuneration for their services or for volunteering their time.

During the year, a total of £371 (2022: £1,465) was reimbursed to, or paid on behalf of, one (2022: 3) trustee.

5 Tangible fixed assets

Group	Freehold land	Freehold property	Leasehold property	Office equipment	Total
	£′000	£′000	£′000	£′000	£'000
Cost					
At 1 July 2022	3,884	9,172	324	825	14,205
Additions	_	_	_	289	289
Transfers	_	_	(163)	163	(0)
Disposals	-	-	(48)	(1)	(49)
Foreign exchange	_	_	_	-	_
At 30 June 2023	3,884	9,172	113	1,276	14,445
Depreciation					
At 1 July 2022	_	6,358	118	732	7,208
Charges for the year	_	370	(25)	230	575
Disposals	_	_	_	_	_
Foreign exchange	_	_	_	-	_
At 30 June 2023	_	6,728	93	962	7,783
Net book value					
At 1 July 2022	3,884	2,814	206	93	6,997
At 30 June 2023	3,884	2,444	20	314	6,662
Institute	Freehold land	Freehold property	Leasehold property	Office equipment	Total
	£′000	£′000	£′000	£′000	£′000
Cost					
At 1 July 2022	3,884	9,172	_	741	13,797
Additions	-	-	-	155	155
Transfers	-	-	-	_	-
Disposals	_	_	_	-	_
At 30 June 2023	3,884	9,172	_	896	13,952
Depreciation					
At 1 July 2022	_	6,358	_	657	7,015
Charges for the year	_	370	_	50	420
Disposals	_	_	_	_	_
At 30 June 2023		6,728		657	7,435
AL 30 JULIE 2023		0,720		05/	7,433
Net book value					
At 1 July 2022	3,884	2,814		84	6,782

The freehold land and property relate to the CIPD offices at 151 The Broadway, Wimbledon.

The trustees believe that the value of this property is higher than its net book value. The leasehold property relates to our offices in Ireland, Singapore and Dubai.

There is a charge granted over the freehold property at 151 The Broadway in favour of the CIPD Staff Retirement Scheme.

6 Intangible fixed assets

Group	Assets under construction £'000	IT software £'000	Content development £'000	Website development £'000	Total £'000
Cost					
At 1 July 2022	1,161	3,679	349	5,532	10,721
Additions	3	_	253	-	256
Transfers	_	-	_	_	_
Disposals	(4)	_	_	-	(4)
At 30 June 2023	1,160	3,679	602	5,532	10,973
Depreciation					
At 1 July 2022	_	3,013	30	5,384	8,427
Charges for the year	_	102	65	59	226
Disposals	-	-	_	_	_
At 30 June 2023		3,115	95	5,443	8,653
Net book value					
At 1 July 2022	1,161	666	319	148	2,294
At 30 June 2023	1,160	564	508	89	2,321
Institute	Assets under	ΙΤ	Content	Website	Total
	construction £'000	software £'000	development £'000	development £'000	£'000
Cost					
At 1 July 2022	1,510	3,485	194	5,532	10,721
Additions	3	_	253	_	256
Transfers	_	_	_	_	_
Disposals	(4)	-	_	_	(4)
At 30 June 2023	1,509	3,485	447	5,532	10,973
Depreciation					
At 1 July 2022	_	3,013	30	5,384	8,427
Charges for the year	_	102	65	59	226
Disposals	_	_	_	_	_
At 30 June 2023		3,115	95	5,443	8,653
Net book value					
At 1 July 2022	1,510	472	164	148	2,294

Intangible assets relate to IT software in respect of our membership and finance systems and costs of product development and developing our website.

87

7 Investments

	Gr	oup	Ins	titute
	2023	2022	2023	2022
	£′000	£'000	£′000	£'000
Investments at market value				
Managed funds:				
Unit trusts: direct holdings in listed UK equities and bonds	-	_	-	-
Overseas unit trusts: direct holdings in listed UK equities and bonds	1,988	2,356	1,988	2,356
Overseas unit trusts: direct holdings in listed overseas equities and bonds	20,194	22,366	20,194	22,366
Bank deposits	195	1,729	195	1,729
Property unit trust	60	66	60	66
Investments in subsidiaries (Note 2b)	_	-	3,000	3,000
Total market value at 30 June	22,437	26,517	25,437	29,517
Total cost at 30 June	20,897	26,425	23,897	29,425

The board arranges for investments or other property to be held in the name of a nominee and has the power to delegate the management of investments to an authorised person within the meaning of the Financial Services Act 1986.

A working group appointed by the board meets quarterly with an investment adviser to review performance and makes recommendations to the board as to investment managers, asset allocation and the outcome of performance reviews.

The Institute follows a strategy which exercises control over asset allocations and uses specialist fund managers for each class of asset. The asset allocation is tracked by the investment adviser on behalf of the Institute, with rebalancing decisions taken quarterly.

	Gr	oup	Institute		
	2023	2022	2023	2022	
Managed funds	£′000	£′000	£'000	£′000	
Market value at 1 July 2022	26,517	28,443	29,517	31,402	
Money withdrawn	(6,262)	(24,379)	(6,262)	(24,379)	
Money invested	1,576	25,825	1,576	25,825	
Movement in cash deposits	(1,534)	(2,619)	(1,534)	(2,578)	
Reinvested income (net of fees)	_	2	_	2	
Net gains/(losses)	2,140	(755)	2,140	(755)	
Market value at 30 June 2023	22,437	26,517	25,437	29,517	

8 Debtors

	Group		I	nstitute
	2023	2022	2023	2022
	£′000	£′000	£'000	£′000
Trade debtors	5,218	3,463	2,26	2 1,265
Amounts due from subsidiaries	_	_	-	- 1,437
Other debtors	1,807	738	1,140	1,278
Prepayments and accrued income	2,087	2,386	1,71	1,348
	9,112	6,587	5,12	1 5,328

Included within the Institute's debtors are amounts owed from CIPD Enterprises Ltd of £496,000 (2022: £1,411,000) relating to Gift Aid payable for the period.

9 Cash in bank and in hand

	Gro	up	Institute		
	2023	2022	2023	2022	
	£′000	£'000	£′000	£'000	
Bank current accounts and cash in hand	4,460	7,126	2,401	2,807	
	4,460	7,126	2,401	2,807	

10 Creditors: amounts falling due within one year

	G	Inst	itute	
	2023	2022	2023	2022
	£′000	£'000	£′000	£'000
Trade creditors	3,358	2,003	2,152	1,121
Amounts received in advance	5,210	6,791	5,085	6,467
Amounts due to subsidiaries	_	-	1,309	
Taxation and social security costs	592	520	557	516
Other creditors	698	326	298	194
Accruals	2,455	2,190	1,397	1,492
Deferred income	291	860	-	_
	12,604	12,690	10,798	9,790

Amounts received in advance at 30 June 2023 will all be released in the year to 30 June 2024 and mainly relate to member and organisation subscriptions.

Deferred income represents bookings for future commercial events and payments for consultancy work. The movement on deferred income was as follows:

	Gro	oup
	2023	2022
	£′000	£'000
Deferred income at start of year	860	163
Amounts released during the year	(860)	(163)
Amounts deferred during the year	291	860
Deferred income at end of year	291	860

11 Funds

Group	Balance at 1 July 2022	Income	Expenditure	Transfers between funds	Gains and (losses)	Balance at 30 June 2023
	£'000	£'000	£'000	£′000	£'000	£'000
General fund	27,303	44,798	(46,358)	(1,000)	2,941	27,684
Pension reserve	(5,150)	-	(172)	1,000	(3,136)	(7,458)
Net general funds	22,153	44,798	(46,530)	_	(195)	20,226
Designated funds						
Building fund	1,033	_	_	_	-	1,033
Trust fund	408	_	(103)	_	-	305
Strategic initiatives fund	8,029	18	(4,837)	-	_	3,210
Total designated funds	9,470	18	(4,940)	_	-	4,548
Total unrestricted funds	31,623	44,816	(51,470)		(195)	24,774
Restricted funds						
JP Morgan Chase	1	_	_	_	_	1
Timewise Mentor	3	-	_	-	_	3
Careers & Enterprise Company	45	140	(155)	_	-	30
Innovate UK	(1)	_	_	_	_	(1)
Youth Future	10	5	_	-	_	15
SkillNet (CIPD Ireland)	_	52	(3)	-	-	49
Total restricted funds	58	197	(158)		_	97
Total funds	31,681	45,013	(51,628)		(195)	24,871

Institute	Balance at 1 July 2022 £'000	Income £'000	Expenditure £'000	Transfers between funds £'000	Gains and (losses) £'000	Balance at 30 June 2023 £'000
General fund	27,410	31,013	(33,160)	(1,000)	2,140	26,403
Pension reserve	(5,150)	-	(172)	1,000	(3,136)	(7,458)
Corporation tax	-	-	_	-	_	-
Net general funds	22,260	31,013	(33,332)	-	(996)	18,945
Designated funds						
Building fund	1,033	_	_	_	_	1,033
Trust fund	408	_	(103)	_	_	305
New learning fund	_	_	_	_	_	_
Research and development	_	_	_	_	_	_
Strategic initiatives fund	8,029	18	(4,837)	_	_	3,210
Total designated funds	9,470	18	(4,940)	_	-	4,548
Total unrestricted funds	31,730	31,031	(38,272)	_	(996)	23,493
Restricted funds						
UKCES-VyT	_	_	_	_	_	_
JP Morgan Chase	1	_	_	_	_	1
NESTA/Steps	_	_	_	_	_	_
Team London	_	_	_	_	_	_
Timewise Mentor	3	_	_	-	_	3
Careers & Enterprise Company	45	140	(155)	-	_	30
FSF	-	-	_	-	_	_
Innovate UK	(1)	_	_	_	_	(1)
Parent Returner Programme	_	_	_	-	_	_
Youth Future	10	5	_	_	_	15
Total restricted funds	58	145	(155)	-	-	48
Total funds	31,788	31,176	(38,427)		(996)	23,541

Designated fund descriptions:

The building fund provides for maintenance of CIPD properties and for potential property projects. The trust fund has been established to promote access to the profession. The strategic initiatives fund is to provide for special initiatives identified by the board – which include growing membership, meeting the needs of leading members of the HR profession, growing the CIPD's offering internationally, and engaging more directly with employers.

The outstanding balance on the building fund is expected to be used over the next 10 to 20 years, though this is dependent on the nature and timing of any potential property projects. The outstanding balance on the trust fund and the strategic initiatives fund is expected to be used over the next five years.

Restricted fund descriptions:

JP Morgan Chase To provide free employment and people management advice to small businesses

Timewise Mentor To promote flexible working hours within the workplace

Careers & Enterprise Company Funding for the recruitment of suitable people professionals (members and non-members) to

volunteer on the Careers & Enterprise Company Enterprise Adviser programme

Flexible Support Fund Partnership Department for Work and Pensions funding to test extending Steps Ahead to support jobseekers of over 50 years old with short-term one-to-one mentoring with the aim of improving their

employability skills to help them find work

Innovate UK Human resources advice and guidance is given to SMEs in the Midlands

Parent Returner Programme To identify and support a variety of employers of different size and industry to create 50 new

private sector opportunities, and reach local residents to support 150 returners to move into or

towards work

At 30 June 2023, cumulative unrealised gains on investment assets of £1,540,000 (2022: £92,000) were included in the general fund.

Each of the designated funds is described in note 1 (k).

During the year, £1,000,000 was transferred from the general fund to the pension reserve (2022: £1,225,000).

Analysis of fund balances held on 30 June 2023

	General £'000	Pension £'000	Designated £'000	Restricted £'000	Total £′000
	2000	2000	2 000	2000	2000
Tangible fixed assets	6,662	_	-	_	6,662
Intangible fixed assets	2,321	_	_	_	2,321
Investments	17,889	_	4,548	_	22,437
Current assets	13,475	_	-	97	13,572
Current liabilities	(12,604)	_	-	-	(12,604)
Long-term liabilities	-	(7,458)	-	-	(7,458)
Provisions	(59)	_	_	_	(59)
Fund balances on 30 June	27,684	(7,458)	4,548	97	24,871

12 Pension commitments

The Institute operated two separate occupational pension schemes during the year – the CIPD Group Personal Pension Plan and the CIPD Staff Retirement Scheme.

(a) CIPD Staff Retirement Scheme

The CIPD Staff Retirement Scheme is a defined benefit scheme which was closed to new entrants on 1 January 2010 and closed to accruals of new benefits from 30 September 2012.

The assets of the scheme are held separately from those of the Institute to meet long-term pension liabilities to past and present employees. The trustees of the scheme are required to act in the best interest of the scheme's beneficiaries and are appointed in accordance with the scheme's trust deed. Currently one-third of the trustees are member-nominated. During the year, Barnett Waddingham LLP acted as administrators and actuaries to the scheme. SEI Investments (Europe) Limited acted as investment advisers to the trustees during the year; they are also responsible for the management of the scheme's invested assets.

The most recent full actuarial valuation of the scheme was carried out as at 1 October 2020 and revealed an actuarial deficit of approximately £15.4 million.

In accordance with the schedule of contributions agreed between the trustees and the Institute as part of the 1 October 2020 valuation, the Institute contributed £1,000,000 to the scheme over the year to 30 June 2023 (2022: £1,225,000) in order to address the past service deficit. Further contributions of £1,000,000 per annum are due to be paid in quarterly instalments of £250,000 until 30 September 2024. This will be followed by contributions of £1,100,000 per annum paid in quarterly instalments of £275,000 from 1 October 2024 to 30 September 2032.

Additionally, the CIPD has an agreement with the trustees under which the scheme is granted a charge over the freehold property at 151 The Broadway to act as a contingent asset for the scheme.

Benefits accrued after 1 October 2006 were on a career average revalued earnings basis and will have limited price indexation of pensions in payment restricted to 2.5%. Prior to 1 October 2006 benefits were accrued on a final salary basis and active members paid contributions to the scheme. On this date the Institute implemented a salary sacrifice scheme and since then has paid all of the contributions – originally at a rate of 19.1% of pensionable salaries, and from 1 October 2009 until 30 September 2012 at a rate of 17.6%. Of this, 6% represented the contributions that active members would have made were the salary sacrifice scheme not in place. Contributions in respect of benefit accrual ceased from 30 September 2012.

	2023	2022
	£′000	£'000
The amounts recognised in the balance sheet were:		
Present value of funded liabilities	36,282	46,108
Fair value of scheme assets	(28,824)	(40,958
Net pension liability at 30 June	7,458	5,150
The amounts disclosed in the balance sheet were:		
iabilities	7,458	5,150
Assets	<u> </u>	
Net pension liability at 30 June	7,458	5,150
The amounts recognised in the statement of financial activities were	:	
interest on liabilities	1,684	1,224
nterest on assets	(1,512)	(984
Past service cost		
Total	172	239
Changes in the present value of the defined benefit liability were: Opening defined benefit liability	46,108	64,983
Opening defined benefit liability	46,108	64,983
Past service cost	_	_
interest cost	1,684	1,224
Actuarial (gain)/loss due to changes in assumptions	(12,050)	(19,173
Actuarial (gain)/loss due to experience Benefits paid	1,753 (1,213)	195 (1,121
Closing defined benefit liability at 30 June	36,282	46,108
Changes in the fair value of the scheme assets were:		
Opening fair value of scheme assets		
nterest on assets Actuarial gain/(loss)	40,958	
armanamannineet	1,512	985
	1,512 (13,433)	985 (12,174
Employer contributions	1,512 (13,433) 1,000	985 (12,174 1,225
Employer contributions Benefits paid	1,512 (13,433)	985 (12,174) 1,225
Employer contributions Benefits paid Administration costs Closing fair value of scheme assets at 30 June	1,512 (13,433) 1,000	52,043 985 (12,174) 1,225 (1,121) – 40,958

All the scheme's assets are invested in funds managed by SEI Investments (Europe) Limited. These are grouped into two pools – the Risk Management Pool and the Return Enhancement Pool. Each fund has a mandate to invest actively in such a way as is expected to outperform relevant benchmark indices.

193

The fair value of the scheme assets as a percentage of the total scheme assets was:

	30 June	30 June	
	2023	2022	
Equities	4%	22%	
Bonds	47%	48%	
Alternatives	26%	19%	
Annuities	7%	2%	
Property	13%	7%	
Cash	3%	2%	

The returns on the scheme's assets over the years to 30 June 2021 and 30 June 2023 were £1,717,000 and £(11,189,000) respectively.

The principal actuarial assumptions used by the actuary were:

	at 30 June 2023	30 June 2022
Rate of increase for pensions in payment	3.00%	2.90%
Discount rate for scheme liabilities	5.30%	3.70%
Rate of inflation (RPI)	3.10%	3.00%
Mortality table	103% of S3PMA table for males and 98% of S3PFA table	103% of S2NMA table for males and 98% of S2NFA table
	for females with	for females with
	CMI_2022 projections	CMI_2021 projections
2020 weight parameter	0%	15%
2021 weight parameter	40%	15%
Initial rate addition	0.00%	0.00%
Period smoothing parameter	7.0	7.0
Long-term rate of mortality improvement	1.25%	1.25%
Life expectancy at age 65 (of male aged 65)	21.1	21.2
Life expectancy at age 65 (of male aged 45)	22.3	22.4
Allowance for cash commutation	15% of pension taken as tax-free cash	15% of pension taken as tax-free cash
Allowance for the cost of GMP equalisation	Increase liabilities by 0.2%	Increase liabilities by 0.2%

The sensitivities regarding the principal assumptions used to measure the scheme liabilities were:

Assumption	Change in assumptions	Impact on scheme liabilities
Discount rate	Increase/decrease by 0.5%	Decrease/increase by 9%
Rate of inflation	Increase/decrease by 0.5%	Increase/decrease by 5%
Life expectancy	Increase/decrease by one year	Increase/decrease by 3%

(b) The CIPD Group Personal Pension Plan is a defined contribution scheme which is open to all CIPD employees in the UK. The Institute more than matches the amount of employee salary sacrificed into the scheme up to a total combined contribution of 20% of salary. The scheme qualifies for the NAPF pension quality mark, with the 20% total contribution option qualifying for the PQM Plus standard – the highest available industry award for defined contribution schemes.

The pension cost charge for the year for this scheme was £1,329,000 (2022: £1,210,000).

(c) In addition to the above schemes, Personal Retirement Savings Accounts exist for staff working for the CIPD in Ireland.

The pension cost charge for the year for this scheme was £56,000 (2022: £27,000).

The pension costs charged in the Statement of Financial Activities for the defined contribution schemes represent contributions payable into the schemes in relation to the accounting period.

13 Provisions for liabilities and charges

	Gro	up	Insti	tute
	2023	2022	2023	2022
	£′000	£′000	£'000	£′000
Provisions	59	_	_	_

The provisions amount relating to individual property is released on termination of the lease.

14 Obligations under operating leases

Group	2023 £'000	2022 £'000
The future minimum operating lease payments	s for land and buildings ar	e as follows:
Within one year Between two and five years Over five years	194 408 — 602	133 673 — 806
In respect of other operating leases with comm	nitments expiring:	
Within one year Between two and five years	<u>-</u>	
Institute	2023 £′000	2022 £'000
Institute The future minimum operating lease payments	€'000	£'000
	€'000	£'000
The future minimum operating lease payments Within one year Between two and five years	£'000 s for land and buildings ar	£'000

FINANCIAL STATEMENTS | Notes to the financial statements

15 Related parties

In accordance with our Charter and Bye-Laws, board members are not able to profit from their position on the board.

There are no relevant related party transactions to report this year.

16 Indemnity insurance

Funds are provided to protect the charity from loss arising from the neglects or defaults of its trustees, employees and agents. The cost of indemnity insurance in the year was £15,548 (2022: £13,000).

17 Capital commitments

At the year end the CIPD was committed to digital capital projects totalling £0.00 (2022: £117,000).

18 Post balance sheet event

There are no post balance sheet events.

19 Incorporation

The Institute is incorporated by Royal Charter and therefore has no company registration number.

The Institute is a charity registered in England and Wales, Scotland and Ireland.

Its charity registration numbers are 1079797, SC045154 and 20100827 respectively.

19 Prior year funds

Group	Balance at 1 July 2021 £'000	Income £'000	Expenditure £'000	Transfers between funds £'000	Gains and (losses) £'000	Balance at 30 June 2022 £'000
General fund	26,372	42,232	(39,735)	(1,225)	(341)	27,303
Pension reserve	(12,940)	-	(239)	1,225	6,804	(5,150)
Net general funds	13,432	42,232	(39,974)	0	6,463	22,153
Designated funds						
Building fund	1,250	_	(217)	_	_	1,033
Trust fund	500	_	(92)	_	_	408
Strategic initiatives fund	10,929	_	(2,900)	_	_	8,029
Total designated funds	12,679	_	(3,209)	_	_	9,470
Total unrestricted funds	26,111	42,232	(43,183)	_	6,463	31,623
Restricted funds						_
JP Morgan Chase	16	_	(15)	_	_	1
Timewise Mentor	3	_	_	_	_	3
Careers & Enterprise Company	58	109	(122)	_	_	45
Innovate UK	(1)	_	_	_	_	(1)
Parent Returner Programme	_	10	_	_	_	10
Total restricted funds	76	119	(137)	_	-	58
Total funds	26,187	42,351	(43,320)	_	6,463	31,681

Institute	Balance at 1 July 2021 £'000	Income £'000	Expenditure £'000	Transfers between funds £'000	Gains and (losses) £'000	Balance at 30 June 2022 £'000
General fund	27,654	31,401	(29,667)	(1,225)	(753)	27,410
Pension reserve	(12,940)	-	(239)	1,225	6,804	(5,150)
Net general funds	14,714	31,401	(29,906)	-	6,051	22,260
Designated funds						-
Building fund	1,250	_	(217)	_	_	1,033
Trust fund	500	_	(92)	_	_	408
Strategic initiatives fund	10,929	_	(2,900)	_	_	8,029
Total designated funds	12,679	_	(3,209)	_	_	9,470
Total unrestricted funds	27,393	31,401	(33,115)	_	6,051	31,730
Restricted funds						-
JP Morgan Chase	16		(15)	_	_	1
Timewise Mentor	3	_	-	_	_	3
Careers & Enterprise Company	58	109	(122)	_	_	45
Innovate UK	(1)	_	_	_	_	(1)
Parent Returner Program	_	10	_	_	_	10
Total restricted funds	76	119	(137)	_	_	58
Total funds	27,469	31,520	(33,252)	_	6,051	31,788

Analysis of fund balances held on 30 June 2022

	General £'000	Pension £'000	Designated £'000	Restricted £'000	Total £'000
Tangible fixed assets	6,997	_	_	_	6,997
Intangible fixed assets	2,294	_	_	_	2,294
Investments	17,047	_	9,470	_	26,517
Current assets	13,655	_	_	58	13,713
Current liabilities	(12,690)	_	_		(12,690)
Long-term liabilities	-	(5,150)	_	_	(5,150)
Provisions	_	_	_	_	_
Fund balances on 30 June	27,303	(5,150)	9,470	58	31,681

FINANCIAL STATEMENTS | Notes to the financial statements

20 Consolidated statement of financial activities for the year ended 30 June 2022

Consolidated statemen	at of financial activities	Note	General	Designated	Restricted	Total	Total
			fund	fund	fund	2023	2022
			£′000	£'000	£′000	£′000	£′000
Income from:							
Charitable activities To advance the							
management and							
development of people through:							
tillough.	Membership services and education		29,960	_	_	29,960	29,960
	Research		31	_	119	150	112
	Branches		106	_	_	106	88
Other trading activities	S						
	Commercial income		12,097	_	_	12,097	9,253
Investments		_	38	_	_	38	50
Total income		_	42,232	_	119	42,351	38,553
Expenditure on:							
Raising funds							
	Commercial expenditure		(9,195)	_	_	(9,195)	(8,089)
	Investment management costs		(35)	-	_	(35)	(50)
Charitable activities							
	Membership services and education	l	(23,653)	(2,538)	_	(26,191)	(22,747)
	Research		(5,328)	(513)	(137)	(5,978)	(5,490)
	Branches	_	(1,763)	(158)	_	(1,921)	(1,387)
Total expenditure		_	(39,974)	(3,209)	(137)	(43,320)	(37,763)
Net income/(expenditu	re) before	_					
gains and losses on inv		_	2,258	(3,209)	(18)	(969)	790
	Net gains/(losses) on investments		(755)	_	_	(755)	3,910
Net income/(expenditu	=	_	1,503	(3,209)	(18)	(1,724)	4,700
	Transfers between finds	_	_,,,,,	(0,200)	(=0)	(=/> = -7	.,,
	Transfers between funds		_	_	_	_	_
Net incoming/(outgoin			1,503	(3,209)	(18)	(1,724)	4,700
other recognised gains	and losses		1,505	(3,203)	(10)	(1,7 2 1)	1,700
Other recognised gains							
	Actuarial gains/(losses) on defined benefit pension scheme		6,804	_	_	6,804	3,695
	Gains/(losses) on revaluation of overseas subsidiaries		414	_	-	414	676
Net movement in fund	s		8,721	(3,209)	(18)	5,494	9,071
Reconciliation of funds	:						
	Net fund balances brought forward		13,432	12,679	76	26,187	17,116
Net fund balances carr	_	_	22,153	9,470	58	31,681	26,187
rana balances carri		_	20,100	5, 17 0		J=,00±	20,107

The statement of financial activities includes all recognised gains and losses for the year.

98 | CIPD Annual Report and Accounts 2022–23



Chartered Institute of Personnel and Development 151 The Broadway London SW19 1JQ United Kingdom T +44 (0)20 8612 6200 F +44 (0)20 8612 6201 E cipd@cipd.co.uk W cipd.org

Incorporated by Royal Charter (RC000758) Registered as a charity in England and Wales (1079797) Scotland (SC045154) and Ireland (20100827)

Issued: January 2024 Reference: 8400 © CIPD 2024